





≣



# Market review on city freight distribution using inland waterways

Within the framework of the Interreg NSR project AVATAR work package 4, activity 1

AVATAR is a project co-funded by the Interreg North Sea Region programme 2014-2020





- Market review on city freight distribution using inland waterways within the framework of the Interreg NSR project AVATAR work package 4, activity 1.
- Interreg VB: AVATAR
- This document is published within <u>the AVATAR project</u>, an INTERREG project of the North Sea Region programme 2014-2020 as one of the reports for WP4.
- It is allowed to distribute this publication.
- The publication may be cited as: Brauner, T., Kahle, M. and Pauwels, T. (2021): Market review on city freight distribution using inland waterways, publication in the framework of AVATAR, a project co-funded by the INTERREG North Sea Region programme 2014-2020 (ERDF).
- Source of the photo(s) on the cover: https://www.powertechsystems.eu/ (top left photo), https://civitas.eu/ (top right photo), https://www.researchgate.net/, photo by J. Leonardi (bottom left photo), DHL (bottom right photo).

Contributors of this report:

Name	Organization	Website	Email
Tom Pauwels	POM Oost-Vlaanderen	www.pomov.be	tom.pauwels@pomov.be
Marvin Kahle	Logistics Initiative Hamburg	www.hamburg-logistik.net	mka@hamburg-logistik.net
Thomas Brauner	Logistics Initiative Hamburg	www.hamburg-logistik.net	tb@hamburg-logistik.net

Document version:

Version	Date
V1.0	21.05.2021

Project partners AVATAR:















# Table of contents

Colo	phon	2
List	of abbreviations	5
1.	Introduction, objective and approach	6
2.	Building logistics	8
2.1.	Amsterdam Vaart!	9
2.2.	Antwerpen Multimodale Bouwlogistiek (AMB)	10
2.3.	Brussels Construction Consolidation Center (BCCC)	11
2.4.	BMB Bouwmaterialen	12
2.5.	Valdelia Experiment - Cemex Granulat - Green Switch Meridian	13
2.6.	Green Wave Urban Transports (GWUT)	14
2.7.	Henleykaai campus	15
2.8.	Lange Munt	16
2.9.	Olympic village Paris (JOP 2024)	17
2.10	). Point-P	18
3.	Parcel logistics	19
3.1.	A-SWARM	20
3.2.	Blue Line Logistics/DHL Express	21
3.3.	DenCity	22
3.4.	DHL Vessel	23
3.5.	FLUDIS	24
3.6.	Hollands Glorie / Floating Service Center	25
3.7.	Radkombitransport (RAKO) Donaukanal	26
4.	Retail logistics	27
4.1.	Au fil de l'eau (Vert chez Vous)	
4.2.	Beerboat (1 and 2)	
4.3.	Bioboot	
4.4.	City Supplier (Vracht door de gracht)	





4.5.	Dentressangle/Franprix	.33
4.6.	Strasbourg	.34

5.	Waste logistics	35
5.1.	Centre Multimodal de Distribution Urbaine (CMDU)	36
5.2.	Ecoboat (Wasteboat)	37
5.3.	River'Tri & FLAGSHIPS Lyon	38
5.4.	Syctom	39

6.	Mixed use cases, others	40
6.1.	CityBarge	41
6.2.	DeConTrans	42
6.3.	FLAGSHIPS Paris	43
6.4.	Urban Logistics Cluster for Ile-de-France 2021 River delivery test campaign	44
6.5.	SmartWaterWay	45
6.6.	Roboat (Waste Streams)	46

7.	Further cases4	7
8.	Conclusion5	1
List	of references5	5



≣



# List of abbreviations

AEA	Austrian Energy Agency
AMB	Antwerpen Multimodale Bouwlogistiek
AMS	Amsterdam Institute for Advanced Metropolitan Solutions
BeHala	Berliner Hafen – und Lagerhausgesellschaft mbH
BCCC	Brussels Construction Consolidation Center
B2B	Business to Business
B2C	Business to Customer
CCB-C	Brussels Capital Construction Confederation
CEP	Courier, Express and Parcel
CMDU	Centre Multimodal de Distribution Urbaine
DC	Distribution Centre
ERDF	European Regional Development Fund
GSM	Green Switch Meridian
GWUT	Green Wave Urban Transports
HoReCa	Hotels, Restaurants, Cafés
IWT	Inland Waterways Transport
IWW	Inland Waterways
LPM	Logistique propre et multimodale
LSP	Logistics Service Provider
MIT	Massachusetts Institute of Technology
NSR	North Sea Region
RAKO	Radkombitransport
THD	Reinigings en Havendienst Utrecht
ULS	Urban Logistics Solutions
VNF	Voies navigables de France



# 1. Introduction, objective and approach

The massive under-exploitation of inland waterways (IWW) in the North Sea Region (NSR), especially in and around urban environments, provides opportunities for technological innovations. The AVATAR project aims to deploy zero-emission automated vessels that can do regular trips between the urban consolidation centers outside of a city and inner city hubs, focusing on the distribution of palletized goods and waste return.

The AVATAR project aims to tackle challenges of city freight distribution by developing, testing and assessing adequate technologies and business models for urban autonomous zeroemission Inland waterway transport (IWT) solutions. Through this, the project unlocks the economic potential of urban vessels and corresponding waterways, increases available solutions for full-cycle automation and sets up a sustainable supply chain model for urban goods distribution and waste return.

#### Objectives

This paper focuses on aspects of the economic feasibility of city freight distribution using inland waterways. In order to identify, set up and calculate economic viability and business cases within the project framework of AVATAR, it is necessary to carry out a market review on city freight distribution cases using inland waterways. This market review will give inspiration to the business cases that will be developed later on within the AVATAR project. It should be seen in the framework of defining the necessary conditions that lead to a long-term (sustainable) uptake of the developed concepts in the AVATAR project.

As such, the objective of this report is to give an overview of cases of city freight distribution via inland waterways, whereby the vessel either enters the city, arrives close to the city or operates completely within an urban context. The focus is on existing examples (operational as well as pilots), but concepts are also included.

#### Approach

The cases included in this report are based on desk-research and available (online) sources. Examples of city freight distribution are shown with following characteristics:

- Goods are delivered in the city, return flows leave the city;
- A part of the trajectory is carried out by an inland vessel;
- The inland vessel enters the city (main focus) or the vessel is loaded/unloaded near the city center (case by case selection for market review);
- The inland waterway is running through the city or close to it;
- Last mile in the city could be an option;
- European examples are collected;
- Inland vessels arriving in a main port close to the city are not included.

The cases are grouped into five categories (based on the main transported type of goods): building logistics, parcel logistics, retail logistics, waste logistics as well as mixed use cases.

This paper might be updated successively as new cases or information for already listed cases become available. The latest version will be available <u>here</u>. In case you have additions to this report, please contact one of the contributors (see page 2).





With regard to the maturity of the identified use cases, a classification into the three categories "concept", "living lab / pilot" and "operational" was made according to the well-founded assessment of the study authors. This classification was based on the information available from the named sources at the time of the research. The classification may be subject to change. For better clarity, a representation in the form of a traffic light system was chosen within the report, as shown below. The colors red, yellow and green do *not* represent a valuation of the use cases that goes beyond the above-mentioned classification.



<u>Concept</u> in terms of this classification means use cases, for which studies, concepts, strategies, plans or designs might exist, but no actual physical demonstration or pilot has been carried out (so far).



<u>Living lab/pilot</u> in terms of this classification means use cases, in which pilot projects, living labs or demonstrations are or have been carried out in order to test or showcase those use cases.



<u>Operational</u> in terms of this classification means use cases, which run or have been running on an operational level, with regard to an economical, one-off or regular use. Operational cases do not necessarily have to be still operational or run at an unlimited period of use in order to qualify as operational.

Each case follows the same type of description (location, maturity of the project, stakeholders, commodities, vessel characteristics, supply chain characteristics and sources). By using always the same typology, this has the consequence that some characteristics are not described in case the information is not available.





# 2. Building logistics

A first category of use cases focuses on building logistics and comprises the delivery of construction materials to wharfs or building sites located in city centers.

A total of ten existing use cases has been identified within the sector of building logistics. Six of them being operational use cases and four of them being pilots.

The region of Ghent (Belgium) as well as Paris (France) can be mentioned as the most active regions in which water-bound transportation of building materials is in use, with both representing three cases each. Antwerp (also Belgium) covers two use cases. Other regions with identified cases in building logistics are: Amsterdam (Netherlands) and Brussels (Belgium).

Following, the ten identified use cases in building logistics are presented in detailed profiles.





#### 2.1. Amsterdam Vaart!

The location:





The project:



Amsterdam, Netherlands (Source: LIHH)

Transport vessel (Source: amsterdamlogistics.nl)

The aim of the "Amsterdam Vaart!" project is to shift logistics transport for construction sites from the roads onto waterways. The project consortium consists of following partners: Waternet, the municipality of Amsterdam, Netherlands Organization for applied scientific research (TNO) and the Port of Amsterdam. The Ministry of Infrastructure and Water Management supports the project. In total, the project comprises nine construction projects whose inner-city logistics flows are to be shifted to waterways.

Stakeholders		
Companies using the transport service	Construction companies	
Type of clients in the city	Construction companies. Cluster Building projects: Small scale new building, renovation, and transformation	
Receivers of the return flow	./.	
Transport project organizers	Havenbedrijf Amsterdam, Waternet, Gemeente Amsterdam, Netherlands Organisation for Applied Scientific Research (TNO)	
Other stakeholders	<i>J.</i>	
Commodities		
Commodities flows into the city	Building materials	
Return flows	Waste building materials	
Vessel characteristics		
Load carries, load units	<i>.</i> /.	
Transshipment equipment	./.	
Engine characteristics	./.	
Crew members	Л.	
Payload/dimensions	./.	
Range of sailing	./.	
Supply chain characteristics		
Logistic chain	From supplier to DC (bouwhub) to city center	
Last mile operation	./.	
Location of DC	./.	
Source	<u>2, 6, 9, 26, 27</u>	





### 2.2. Antwerpen

#### Multimodale

### Bouwlogistiek

(AMB) The location:



The project:



Antwerp, Belgium (Source: LIHH)

Project area (Source: www.antwerpenmorgen.be/nl)

The purpose of this project is to inspire and guide the specific transition of the area into a hotspot for innovative manufacturing. The process must provide insight into what role Antwerp should take on as an investor and where a role as facilitator by creating a good investment climate will suffice. This requires a picture of the important area-wide infrastructural investments, but also a clear development framework with inviting images to enthuse companies and investors.

Stakeholders		
Companies using the	Л.	
transport service		
Type of clients in the city	J.	
Receivers of the return flow	J.	
Transport project organizers	Antwerpen Multimodale Bouwlogistiek (J. Janssens & Zonen, De Rycke Gebroeders, Blue Line Logistics (LSP))	
Other stakeholders	Vespa (Autonomous Municipal Company of City of Antwerp), Xella, Gyproc and Wienerberger (users)	
Commodities		
Commodities flows into the	Building material	
city		
Return flows		
Vessel characteristics		
Load carries, load units	<i>J</i> .	
Transshipment equipment	3 vessels	
Engine characteristics	J.	
Crew members	<i>J</i> .	
Payload/dimensions	<i>.</i> /.	
Range of sailing	./.	
Supply chain characteristics		
Logistic chain	From producer/trader to border of city (Asiadok Port of Antwerp)	
Last mile operation	Trucks	
Location of DC	Asiadok (4000m <sup>2</sup> terrain)	
Source	<u>8</u>	





# 2.3. Brussels

#### Construction

### Consolidation

Center (BCCC)

The location:



Brussels, Belgium (Source: LIHH)



Construction vessel (Source: bccc.brussels)

This project aims to improve the logistics of construction projects in Brussels. The goal is to develop and test an intelligent solution for the urban transport of building materials. The project aims to increase economic and social attractiveness of the city of Brussels.

Stakeholders		
Companies using the	Knauf	
transport service		
Type of clients in the city	Yards in Brussels	
Receivers of the return flow	Л.	
Transport project organizers	Shipit	
Other stakeholders	Scientific and Technical Center for the Construction Enterprise (WTCB), MOBI (research group at the VUB for mobility and urban logistics), Urbantz (logistic cloud solutions), CCB-C	
Commodities		
Commodities flows into the	Building materials	
city Return flows		
Return nows	./.	
Vessel characteristics		
Load carries, load units		
Transshipment equipment	./.	
Engine characteristics	./.	
Crew members	./.	
Payload/dimensions	Л.	
Range of sailing	Л.	
Supply chain characteristics		
Logistic chain	From Gent or Wielsbeke or Burcht to Brussels terminal (12000m <sup>2</sup> )	
Last mile operation	Trucks	
Location of DC	Ghent, Wielsbeke, Burcht	
Source	<u>10</u> , 63	





#### 2.4. BMB Bouwmaterialen

The location:



The project:

Antwerp, Belgium (Source: LIHH)

New sales location (Source: www.flows.be)

The aim of this project is the construction of a new location in Antwerp for the company BMB Bouwmaterialen using the nearby waterways to transport building materials.

Stakeholders		
1 5	BMB Bouwmaterialen	
transport service	1	
Type of clients in the city		
Receivers of the return flow		
Transport project organizers	· · · · · ·	
Other stakeholders	./.	
Commodities		
Commodities flows into the	Building materials	
city	1	
Return flows	Л.	
Vessel characteristics		
Load carries, load units	<i>J</i> .	
Transshipment equipment	./.	
Engine characteristics	./.	
Crew members	./.	
Payload/dimensions	./.	
Range of sailing	./.	
Supply chain characteristics		
Logistic chain	Building materials via IWW to hub, from that hub with trucks to destinations	
Last mile operation	Trucks	
Location of DC	<i>.</i> /.	
Source	<u>64</u>	





The location:



The project:



Paris, France (Source: LIHH)

Crane & vessel (Source: npi-magazine.com)

As part of the "Cemex-Valdelia" circular economy concept, Cemex intends to diversify the logistical use of its Paris ports in addition to ready-mix concrete production and construction waste transport. To this end, a test has already been carried out with GSM and Valdelia (an eco-organization for the collection and recycling of professional furniture). This pilot project was organized by the Urban Logistics Cluster for L'Ile-de-France. Prior to this pilot project, numerous other pilot projects had already been conducted.

#### Stakeholders

Source

Stakenbluers	
Companies using the transport service	./.
Type of clients in the city	Cemex
Receivers of the return flow	Valdelia
Transport project organizers	VNF, IDF Region, Liebherr, Vaugon, Ports de Paris, Transport Lena, Suez
Other stakeholders	Port Paris Tolbiac Shared Wharf, Port Suez Gennevilliers Darse 5 Wharf
Commodities	
Flows into the city	Ready-mix concrete (construction material)
Return flows	Construction waste, Dead leaves
Vessel characteristics	
VESSEI UIIAIAULEIISLIUS	
Load units	2 x 20 m <sup>3</sup> moving crates (for the waste transportation)
	2 x 20 m <sup>3</sup> moving crates (for the waste transportation) ./.
Load units	<b>3 ( ) ( )</b>
Load units Transshipment equipment	./.
Load units Transshipment equipment Engine characteristics	./. ./.
Load units Transshipment equipment Engine characteristics Crew members	
Load units Transshipment equipment Engine characteristics Crew members Payload/dimensions	./. ./. 40m vessel, 600t vessel ./.
Load units Transshipment equipment Engine characteristics Crew members Payload/dimensions Range of sailing	./. ./. 40m vessel, 600t vessel ./.
Load units Transshipment equipment Engine characteristics Crew members Payload/dimensions Range of sailing Supply chain characteristic	./. ./. 40m vessel, 600t vessel ./.
Load units Transshipment equipment Engine characteristics Crew members Payload/dimensions Range of sailing <b>Supply chain characteristic</b> Logistic chain	./. ./. 40m vessel, 600t vessel ./.

AVATAR: <u>A</u>utonomous <u>v</u>essels, cost-effective tr<u>a</u>nsshipmen<u>t</u>, w<u>a</u>ste <u>r</u>eturn https://northsearegion.eu/avatar

63, <u>69</u>, <u>70</u>, <u>77</u>



≣



## 2.6. Green Wave Urban Transports (GWUT) The location: The project:






Image caption (Source: <u>www.maritiemnederland.com</u>)

With the establishment of GWUT in 2019, Tesco aims to put zero-emission urban logistics at the top of its agenda to contribute to the sustainability of city centers. GWUT features the development of small new vessel types that meet the latest environmental standards and can operate in the confined canals and waterways of cities. One of these new types of vessel is the so-called "Urban Boat", modeled on the Green Wave, which was built at the Euroship shipyard in Heerewaarde.

Stakeholders	
Companies using the	De Groote-Houtboerke
transport service	
Type of clients in the city	Ј.
Receivers of the return flow	Ј.
Transport project organizers	Tesco; De Groote-Houtboerke
Other stakeholders	Urban Waterway Logistics
Commodities	
Commodities flows into the city	Construction material
Return flows	Debris (big bags), empty bottles
Vessel characteristics	
Load carries, load units	Ј.
Transshipment equipment	J.
Engine characteristics	Electric engine. 4 tons of batteries (charged via solar panels at site De Groote-Houtboerke)
Crew members	
Payload/dimensions	15mx4m. Payload 20 ton. Aluminium vessel.
Range of sailing	8 hours
Supply chain characteristic	s
Logistic chain	Л.
Last mile operation	Ј.
Location of Distribution Center (DC)	Site along canal Ghent-Terneuzen
Source	<u>47, 48, 49,</u> 63







The project:



Ghent, Belgium (Source: LIHH)

Construction site (Source: pers.oost-vlaanderen.be)

≣

On the Henleykaai campus in Ghent, the province of East Flanders is building a new sports hall and classrooms. To reduce the nuisance of freight traffic delivering and transporting the construction materials, the Province of East Flanders, the City of Ghent, GentLevert, the Flemish Waterway NV and the contractor Furnibo have decided to use waterborne transport for part of the yard logistics.

Stakeholders	
Companies using the	Furnibo
transport service	
Type of clients in the city	Province of East Flanders
Receivers of the return flow	./.
Transport project organizers	GentLevert
Other stakeholders	Province of East Flanders, City of Ghent, Ghent Levert, Flemish Waterway NV, Furnibo
Commodities	
Commodities flows into the city	Building materials
Return flows	./.
Vessel characteristics	
Load carries, load units	./.
Transshipment equipment	./.
Engine characteristics	./.
Crew members	./.
Payload/dimensions	./.
Range of sailing	./.
Supply chain characteristics	
Logistic chain	From Menen downstream the Leie via the Ringvaart to the Henleykade in Ghent
Last mile operation	vessel/pontoon
Location of DC	Menen
Source	<u>11, 19</u>

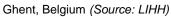




#### 2.8. Lange Munt

The location:





The project:

Transport vessel (Source: www.eltis.org/)

The aim of the project is the realization of sustainable and future-oriented logistics. In general, inland waterway transport is to play a much more important role in the supply chain and companies are to be convinced of the advantages of waterway logistics. With more water transports, roads and residential streets are relieved, the city is made safer for cyclists and pedestrians, and noise pollution as well as particulate matter pollution for residents is reduced.

Stakeholders	
	Furnibo
transport service	
Type of clients in the city	Building contractor and others
Receivers of the return flow	./.
Transport project organizers	GentLevert
Other stakeholders	Province of East Flanders, City of Ghent, Ghent Levert, Flemish Waterway NV, Furnibo
Commodities	
Commodities flows into the city	Building materials and other goods
Return flows	<i>.</i> /.
Vessel characteristics	
Load carries, load units	./.
Transshipment equipment	./.
Engine characteristics	./.
Crew members	./.
Payload/dimensions	./.
Range of sailing	./.
Supply chain characteristic	s
Logistic chain	./.
Last mile operation	./.
Location of DC	Л.
Source	<u>11, 19</u>





# 2.9. Olympic village Paris (JOP 2024)

The location:





Paris, France (Source: LIHH)

Olympic village (Source: www.jobtransport.com)

The project supports the construction of the Olympic Village for the 2024 Olympic Games. The materials required for this will arrive by ship.

Stakeholders	
Companies using the	./.
transport service	
Type of clients in the city	Л.
Receivers of the return flow	Л.
Transport project organizers	VNF and Haropa, Profession Bois (2 enterprises Normandes)
Other stakeholders	./.
Commodities	
Commodities flows into the city	Prefabricated elements (wood) and other building materials
Return flows	./.
Vessel characteristics	
Load carries, load units	
Transshipment equipment	
Engine characteristics	
Crew members	
Payload/dimensions	
Range of sailing	./.
Supply chain characteristic	s
Logistic chain	/.
Last mile operation	./.
Location of DC	L'Île Saint Denis
Source	63



≣



2.10. Point-P

#### The location:



Paris, France (Source: LIHH)



The project:



Vessel and site (Source: <u>www.batirama.com</u>)

In the context of this case, the company Point P has established a new facility in Paris at the Seine river. From there, inner-city construction sites can be reached by a transport vessel. The transport vessel can supply 300 tons of materials annually. The aim is to relieve inner-city traffic and reduce CO2 emissions.

Stakeholders	
Companies using the	Point-P (construction material distributor)
transport service	
Type of clients in the city	Construction material distributors
Receivers of the return flow	./.
Transport project organizers	Le Freedom (river transport)
Other stakeholders	Navigable Waterways of France, Paris Port Authority
Commodities	
Commodities flows into the city	Construction material (cement, concrete blocks)
Return flows	Construction Waste
Vessel characteristics	
Load carries, load units	Pallets with bags of construction material
Transshipment equipment	Self-unloading vessel equipped with a crane
Engine characteristics	Ι.
Crew members	Л.
Payload/dimensions	./.
Range of sailing	./.
Supply chain characteristics	
Logistic chain	./.
Last mile operation	./.
Location of DC	./.
Source	<u>4, 5</u>





# 3. Parcel logistics

This chapter focuses on the delivery of parcels (including Courier, Express & Parcel Services, so called CEP services) into or within cities, both in B2B as well as B2C context.

With seven parcel logistics use cases, fewer cases were identified compared to the previous building logistics section. It is also noticeable that the use cases for parcel logistics present themselves in a significantly more diversified and unbundled manner, both in terms of their degree of maturity (concept, pilot or operational) and in terms of their geographical distribution.

Two of the seven cases have been identified as pilot projects and two cases are in the conceptual phase. Three operational use cases within parcel logistics were found. The seven total cases are spread over seven different cities, namely Amsterdam (Netherlands), Berlin (Germany), Ghent (Belgium), Gothenburg (Sweden), London (United Kingdom), Paris (France) and Vienna (Austria), from seven different countries.

Following, the seven identified use cases in parcel logistics are presented in detailed profiles.





#### 3.1. A-SWARM

#### The location:



Berlin, Germany (Source: LIHH)

The project:



A-SWARM (Source: www.spiegel.de)

The "A-SWARM" project aims to combat traffic congestion, delays, and pollution in major cities. The project aims to achieve this with the help of autonomous electric shipping. The idea is that several of the yellow mini-ships will set off from the outskirts of the city in an energy-efficient swarm and split off in the center to head for their respective destinations and deliver the cargo. Without a crew on board. "It doesn't pay to have a crew," Masilge says. "Besides, there's hardly any staff in inland shipping." Autonomously, the boats could operate around the clock.

Stakeholders	
Companies using the	./.
transport service	
Type of clients in the city	Small businesses and private customers (presumably)
Receivers of the return flow	./.
Transport project organizers	Berliner Hafen- und Lagerhausgesellschaft mbH (BEHALA)
Other stakeholders	./.
Commodities	
Flows into the city	./.
Return flows	./.
Vessel characteristics	
Load units	Autonomous vessel
Transshipment equipment	./.
Engine characteristics	Electric drive (hydrogen)
Crew members	None (autonomous vessel)
Payload/dimensions	21ft vessel
Range of sailing	./.
Supply chain characteristics	
Logistic chain	./.
Last mile operation	Ship to hub, hub to electric bike, bike to customer
Location of DC	./.
Source	<u>34</u> , <u>35</u> , 63, <u>76</u>





# 3.2. Blue Line Logistics/DHL Express

The location:



Ghent, Belgium (Source: LIHH)

The project:



"ZULU 03" (Source: <u>www.dhlexpress.be</u>)

With this project, DHL is presenting an alternative for inner city parcel and mail transport in the city of Ghent. The aim is to minimize the volume of traffic in the city as well as delivery times. The parcels are transported from the quay to the customers by e-trucks or electric cubicycles. The aim of this project is the reduction of CO2. Deutsche Post DHL Group is to reach its own 2050 CO2-neuatral transport goal.

Stakeholders	
Companies using the transport service	DHL Express
Type of clients in the city	Customers of DHL Express
Receivers of the return flow	DHL Express
Transport project organizers	Blue Line Logistics/DHL Express
Other stakeholders	<i>J</i> .
Commodities	
Flows into the city	Parcels
Return flows	Parcels
Vessel characteristics	
Load units	E-trucks or electric cubicycles
Transshipment equipment	Crane
Engine characteristics	Combustion engine
Crew members	J.
Payload/dimensions	Flat vessel (Zulu); length overall 50 m.; width is 7 m.
Range of sailing	./.
Supply chain characteristic	s
Logistic chain	Cargobikes (electric cubicycles) with commodities on vessel at DC close to Ghent. With vessel to inner city.
Last mile operation	Electric cubicycles (already loaded, on vessel)
Location of DC	Border Ghent (Wiedauwkaai)
Source	<u>Z</u>

AVATAR: <u>A</u>utonomous <u>v</u>essels, cost-effective tr<u>a</u>nsshipmen<u>t</u>, w<u>a</u>ste <u>r</u>eturn https://northsearegion.eu/avatar



Ħ



3.3. DenCity

The location:





Gothenburg, Sweden (Source: LIHH)

The project:



DenCity (Source: www.citylogistics.info)

Urban waterways: Development and test of a multimodal transport chain including barge, cargo-bike, and small electric vehicles to make use of the largely un-utilized infrastructure (waterways) in Swedish cities. Urban deliveries and services: Development and preliminary testing of a last and for the first mile distribution concept enabling consolidated e-commerce parcel flows by use of a neutral delivery infrastructure in real estates.

Stakeholders	
Companies using the transport service	./.
Type of clients in the city	./.
Receivers of the return flow	Л.
Transport project organizers	SSPA Sweden AB, DHL Freight Sweden
Other stakeholders	./.
Commodities	
Flows into the city	Parcels and others
Return flows	Waste
Vessel characteristics	
Load units	<i>J</i> .
Transshipment equipment	The waste was loaded using the truck's container lifting devices and goods were rolled onto the barge using small ramps. This means that no additional land-based cargo handling equipment was needed.
Engine characteristics	Electric drive (presumably)
Crew members	J.
Payload/dimensions	The vessel used was a small barge, well suited for the desired route, with an accompanying tugboat.
Range of sailing	J.
Supply chain characteristics	
Logistic chain	J.
Last mile operation	Cargo bikes and in electric vehicles. Packages arriving in Rosenlund are transported onwards by bike. Packages arriving in Lindholmen are transported onwards by employees using small electric vehicles.
Location of DC	DHL terminal a couple of kilometers upstream from Gothenburg city center
Source	<u>57</u> , <u>58</u>

AVATAR: Autonomous vessels, cost-effective transshipment, waste return https://northsearegion.eu/avatar









The project:



Central London, United Kingdom (Source: LIHH)

DHL parcel vessel (Source: www.dpdhl.com)

With this project, DHL is looking for an alternative way to transport mail and parcels to central London. The aim is to minimize the volume of traffic in the city as well as delivery times. The parcels are transported from the quay to the customer by e-bike.

#### Stakeholders

Companies using the	DHL Express
transport service	
Type of clients in the city	Customers of DHL Express
Receivers of the return flow	DHL Express
Transport project organizers	DHL Express
Other stakeholders	City of London
Commodities	
Commodities flows into the	Parcels
city	
Return flows	Parcels
Vessel characteristics	
Load carries, load units	None
Transshipment equipment	None
Engine characteristics	Combustion engine
Crew members	Presumably, 2
Payload/dimensions	J.
Range of sailing	<i>J</i> .
Supply chain characteristic	S
Logistic chain	DC to ship, ship to electric bike, bike to customer; customer to bike, bike to vessel, vessel to DC
Last mile operation	The parcels are delivered to the customer on an electric bike
Location of DC	Heathrow
Source	<u>20, 21</u>

AVATAR: <u>A</u>utonomous <u>v</u>essels, cost-effective tr<u>a</u>nsshipmen<u>t</u>, w<u>a</u>ste <u>r</u>eturn https://northsearegion.eu/avatar



Ħ



# 3.5. FLUDIS

The location:



Paris, France (Source: LIHH)

The project:



Transportvessel (Source: <u>www.powertechsystems.eu</u>)

FLUDIS is an innovative and combustion engine free solution for urban logistics. The aim of the project is to create a sustainable supply chain thanks to the coordination between a storage vessel, the electric cargo bikes, and an optimized organization.

Stakeholders	
Companies using the	Ikea and Lyreco
transport service	
Type of clients in the city	(Online) Customers and Ikea shop
Receivers of the return flow	Papre
Transport project organizers	Fludis
Other stakeholders	Scat
Commodities	
Flows into the city	Ikea products and office equipment
Return flows	Waste small elektro
Vessel characteristics	
Load units	./.
Transshipment equipment	./.
Engine characteristics	Electric
Crew members	./.
Payload/dimensions	7 tonnes or 3000 collis and packages. Represents 1800m <sup>2</sup> .
Range of sailing	./.
Supply chain characteristic	S
Logistic chain	From warehouse Ikea (port Gennevilliers) to 4 locations in Paris. Vessel: fulfillment center.
Last mile operation	Cargobikes (max. 30 available on vessel) carrying max. 250kg
Location of DC	Gennevilliers
Source	<u>7</u> , 63





# 3.6. Hollands Glorie / Floating Service Center

The location:





Amsterdam, Netherlands (Source: LIHH)

The project:



DHL parcel vessel (Source: www.dhl.de)

This converted excursion ship is used by DHL Express in Amsterdam to transport parcels and letters to the city center. From there, the last leg to the customer is covered by bicycle. This boat is part of DHL's GoGreen initiative.

Slakenoluers			
Companies using the transport service	DHL Express		
Type of clients in the city	Customers of DHL		
Receivers of the return flow	DHL Express		
Transport project organizers	DHL Express		
Other stakeholders	City of Amsterdam		
Commodities			
Flows into the city	Mail and Parcels		
Return flows	Mail and Parcels		
Vessel characteristics			
Load units	None		
Transshipment equipment	None		
Engine characteristics	Combustion engine (new ships with electric drives followed starting 2018)		
Crew members	1 (Captain)		
Payload/dimensions	Length 17m. 30m <sup>2</sup>		
Range of sailing	./.		
Supply chain characteristics			
Logistic chain	DHL truck delivers mail to vessel; vessel makes roundtrip in city center. Airport to DC, DC to ship, ship to electric bike, bike to customer.		
Last mile operation	Cargobikes or vans. Electric bike. Special bikes or electric vehicles.		
Location of DC	Amsterdam		
Source	<u>1, 4, 5, 15, 36, 54, 56</u>		

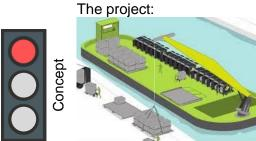




### 3.7. Radkombitransport (RAKO) Donaukanal

The location:





Vienna, Austria (Source: LIHH)

RAKO Donaukanal (Source: mobilitaetderzukunft.at)

The project "RAKO Donaukanal" is a research project that investigates an innovative strategy for the sustainable organization of freight transport in cities using the example of the Vienna Donaukanal. The project combines the transport modes transport vessel and cargo bicycle. Specifically, an exploratory study was conducted to determine which prerequisites and framework conditions are necessary to implement a logistics concept and a business model for the lowest possible CO2 emissions and thus environmentally friendly delivery of goods in the districts of Vienna near the Donaukanal.

Stakeholders			
Companies using the	<i>J</i> .		
transport service			
Type of clients in the city	Small businesses and private customers		
Receivers of the return flow	1.		
Transport project organizers	AEA		
Other stakeholders	Scat		
Commodities			
Flows into the city	Parcels		
Return flows	Parcels		
Vessel characteristics			
Load units	Vessel		
Transshipment equipment	J.		
Engine characteristics	./.		
Crew members	Л.		
Payload/dimensions	./.		
Range of sailing	./.		
Supply chain characteristics			
Logistic chain	./.		
Last mile operation	Ship to hub, hub to electric bike, bike to customer		
Location of DC	Л.		
Source	<u>30</u> , 66		





## 4. Retail logistics

The third category of users are retailers within cities. For retail logistics, a total of six use cases were identified.

Just as for building logistics, they are geographically focused in France (three cases, of which two are in Paris and one in Strasbourg), the Netherlands (two cases, one being in Amsterdam, one being in Utrecht) and one being located in Ghent (Belgium).

In terms of maturity of the use cases, five out of the six identified cases are operational, whereas one case is currently in the status of a pilot.

Following, the six identified use cases in retail logistics are presented in detailed profiles.











Paris, France (Source: LIHH)

The project:



"Vocoli" (Source:<u>www.faq-logistique.com</u>)

The project "Au fil de l'eau" uses the barge "Vocoli" to transport a large number of parcels (weighing up to 30 kg) to a collection point in the centre of Paris. From there, the parcels are delivered to the clients in delivery tours on tricycles. The project aims to tackle congestion, pollution and particulate emissions in Paris.

Stakeholders				
Companies using the transport service	./.			
Type of clients in the city	Small businesses and private customers			
Receivers of the return flow	./.			
Transport project organizers	Vert chez Vous (LSP, initiator), Euroflots (ship operator), Port of Paris, Navigable Waterways of France			
Other stakeholders	Public authorities (minor role, supportive attitude). Fludis.			
Commodities				
Flows into the city	Small parcels (<30kg)			
Return flows	Parcels			
Vessel characteristics				
Load carries, load units	./.			
Transshipment equipment	Built-in crane			
Engine characteristics	Electric			
Crew members	./.			
Payload/dimensions	./.			
Range of sailing	./.			
Supply chain characteristic	s			
Logistic chain	Truck to DC, Ship to city landing stage, c.l.s. to customers). During the sailing time, the tricycles are loaded with consolidated orders from different customers - the route is planned. The delivery teams, after having served all their clients, board the ship back at one of its next stops.			
Last mile operation	Electric bike. Having up to 20 tricycles which can each transport up to 160 kg-200 kg (2m <sup>3</sup> ) of goods at one time, the company delivers 1500 packages on average on each day of the week (except Sunday). Up to 10 stopovers. The maximum capacity of the system is around 3000 deliveries per day with a dozen of tricycles.			
Location of DC	Port of Tolbiac			
Source	<u>3, 4, 5, 22, 37, 38, 56, 63</u>			

AVATAR: <u>A</u>utonomous <u>v</u>essels, cost-effective tr<u>a</u>nsshipmen<u>t</u>, w<u>a</u>ste <u>r</u>eturn https://northsearegion.eu/avatar



≣



The location:





Utrecht, Netherlands (Source: LIHH)

The project:



≣

"Beerboat" (Source:<u>www.duurzaamnieuws.nl</u>)

The Cleaning and Port Authority Utrecht initiated this project. The use of waterways is intended to relieve the impact on roads, streets and the environment. While a combustion engine still powers the first vessel, the second vessel is powered by an electric motor. The beer boat transports food into the city and waste out of the city.

Stakeholders			
Companies using the transport service	4 different breweries and one wholesaler from the catering industry		
Type of clients in the city	HoReCa and shops; wholesalers; 2010: 65 customers; also possible for moving and building materials. Local shops, hotels, and restaurants.		
Receivers of the return flow	./.		
Transport project organizers	RHD		
Other stakeholders	./.		
Commodities			
Flows into the city	Drinks and material for HoReCa, refrigerated food, beer barrels (full).		
Return flows	Cardboard; waste flows from cafes and restaurants; beer barrels (empty).		
Vessel characteristics			
Load carries, load units	Roll containers		
Transshipment equipment	Hydraulic, built-in crane.		
Engine characteristics	Beerboat 1 started with combustion engine, replaced electric engine in 2010. Electric motors. Beerboat 2: 55kW, 480 Volt battery, 86.4 kWh (83 kW Diesel generator back up)		
Crew members	2		
Payload/dimensions	Concept: 18 tons. 40-48 roll containers. Beerboat 1: 18.80m length, 4.26m width, draft 1.1m, creeping line 1.65m		
Range of sailing	Beerboat 1: 8-9 hours on one charge.		
Supply chain characteristic	CS		
Logistic chain	Truck to DC to vessel to city center.		
Last mile operation	Cooperation with cargohopper (distribution of goods with electric vehicles pulling cars).		
Location of DC	Utrecht		
Source	<u>1, 3, 4, 5, 13, 23, 24</u>		





## 4.3. Bioboot

The location:



Ghent, Belgium (Source: LIHH)

The project:



loading point (Source:goedinge.be)

With the Bioboat, local organic farmers have found a climate-friendly alternative to conventional transport.

Stakeholders			
Companies using the	Goedinge		
transport service			
Type of clients in the city	Construction companies. Restaurants and private persons		
Receivers of the return flow	./.		
Transport project organizers	VlotGent (Dekleermaeker)		
Other stakeholders	./.		
Commodities			
Flows into the city	Vegetables		
Return flows	./.		
Vessel characteristics			
Load carries, load units	Blue vegetable containers		
Transshipment equipment	Manual		
Engine characteristics	Electric engine (solar panels)		
Crew members	1 Captain		
Payload/dimensions	Max. 1.5-ton payload. Dimensions 6x2.7m. Maximum speed 8 km/h. Catamaran in aluminum.		
Range of sailing	Full day on solar power.		
Supply chain characteristic	S		
Logistic chain	From production site on vessel to city center		
Last mile operation	Electrical cargo bikes		
Location of DC	Afsnee		
Source	<u>16, 17, 18,</u> 63		





#### City Supplier (Vracht door de gracht) 4.4. The project:

The location:







Amsterdam, Netherlands (Source: LIHH)

Transport vessel (Source: www.logistiek.nl)

The project "Freight through the Canal" aims at a clean, quiet and efficient transport by means of a vessel with an electric engine. By using the canals built centuries ago to facilitate traffic, it actively reduces congestion in the center of Amsterdam. There are no traffic jams on the water, so the vessel delivers its goods to its customers on time.

Stakeholders			
Companies using the transport service	./.		
Type of clients in the city	Food Center Amsterdam (wholesale market). Restaurants, supermarkets, hotels, hospitals, healthcare facilities.		
Receivers of the return flow	./.		
Transport project organizers	Mokum Mariteam; cooperation between 3 shipowners (Rederij 't Smidtje, Rederij de Nederlanden, Canal Company), 1 waste collector (Icova) and 1 logistics service provider (Koninklijke Saan). Rutte Groep, Associated enterprises Food Centre Amsterdam, Renewi / Icova, Materials Office of the City of Amsterdam, Greenchoice.		
Other stakeholders	Binnenstadservice		
Commodities			
Flows into the city	Focus on goods with high volumes. Food and beverages for restaurants, supermarkets and various shops, building material, linens for hotels, hospital and healthcare facilities, books, refrigerated products		
Return flows	Organic waste (HoReCa) to be processed in biodiesel (own use)		
Vessel characteristics			
Load carries, load units	Rolling containers, pallets and mesh containers (gaascontainers)		
Transshipment equipment	Hydraulic crane		
Engine characteristics	Electric engine		
Crew members	./.		
Payload/dimensions	85m <sup>3</sup> or 56 tones. Length 20m, width 4.25m, draft 1m, creeping line 1.85m		
Range of sailing	8-10 hours sailing. 2 diesel generators as backup		
Supply chain characteristic	S		
Logistic chain	Truck to DC to vessel to city center		

AVATAR: Autonomous vessels, cost-effective transshipment, waste return https://northsearegion.eu/avatar





Last mile operation

Location of DC Source

Clarks or platform trucks. Pallet trucks (electric) on board: used for the last mile, they can run up to 150m. In other cases, cargobike or electric truck are being used Urban consolidation center at outskirts of town 1, 3, 4, 5, 13, 14, 25, 36, 54, 56





The location:





Paris, France (Source: LIHH)

Franprix's vessel (Source:<u>www.dvz.de</u>)

A motor vessel brings 26 containers to the Bourdonnais quay on the Seine every morning. Distribution trucks are waiting there to take over the boxes with goods for 80 of the 350 Franprix shops in Paris. None of the shops is more than 4 km away from the quay. The starting point of the ship tour is the port of Bonneuil-sur-Marne, 20 km away.

Stakeholders			
Companies using the transport service	Franprix / Sanofi-Aventis		
Type of clients in the city	Franprix stores/ Sanofi-Aventis. 300 stores in Paris.		
Receivers of the return flow	./.		
Transport project organizers	Franprix, Norbert Dentressangle (last mile transport)		
Other stakeholders	Navigable waterways of France, Port of Paris, Terminal de Seine, Paris Terminal (dock work), SCAT (river transport)		
Commodities			
Flows into the city	Containers (caisse mobiles)		
Return flows	Containers		
Vessel characteristics			
Load carries, load units	Containers		
Transshipment equipment	./.		
Engine characteristics	Fossil fuel		
Crew members	./.		
Payload/dimensions	80m vessel		
Range of sailing	./.		
Supply chain characteristic			
Logistic chain	Truck to DC, Ship to city landing stage, truck to shops. The goods packed in containers are transported between the port of Bonneuil-sur-Marne and the port of Bourdonnais in the center of Paris, before being delivered by truck on the last mile to the retail stores, located within a radius of 4 km, 450 pallets of goods are prepared and loaded in 26 containers. A truck transports the containers to the port. The Plan is to ship 48 containers per day (5 days per week) by the end of 2021.		
Last mile operation	Regular diesel trucks		
Location of DC	Chennevières-sur-Marne (Entrepot, 20 km Southeast of Paris); charged at port de Bonneuil		
Source	<u>4, 22, 37, 38, 53, 63</u>		

AVATAR: <u>A</u>utonomous <u>v</u>essels, cost-effective tr<u>a</u>nsshipmen<u>t</u>, w<u>a</u>ste <u>r</u>eturn https://northsearegion.eu/avatar



Ħ



#### 4.6. Strasbourg

The location:





Strasbourg, France (Source: LIHH)

The project:



Vessel on a Stasbourg Waterway (Source:www.visit.alsace)

The aim of the project is to reduce freight traffic in the city center and the total number of vehicles in the city center with a riverboat shuttling between the port and the city center. The project also aims to improve the distribution scheme: optimization of the loading process (consolidation) and delivery routes.

Stakeholders			
Companies using the transport service	./.		
Type of clients in the city	HoReCa, Parcel delivery companies, Construction sites		
Receivers of the return flow	./.		
Transport project organizers	ULS		
Other stakeholders	./.		
Commodities			
Flows into the city	Drinks (barrels) for HoReCa, Parcels, bricks (for construction)		
Return flows	Waste, recycable material (paper, cardboardand empty bottles/barrels)		
Vessel characteristics			
Load carries, load units	Colli		
Transshipment equipment	./.		
Engine characteristics	./.		
Crew members	<i>J</i> .		
Payload/dimensions	<i>...</i>		
Range of sailing	./.		
Supply chain characteristics			
Logistic chain	<i>J</i> .		
Last mile operation Cargovélo (electric cargo bikes)			
Location of DC	./.		
Source	63, <u>68</u>		

AVATAR: Autonomous vessels, cost-effective transshipment, waste return https://northsearegion.eu/avatar



≣



### 5. Waste logistics

The fourth category for which relevant use cases have been identified within this paper are waste logistics use cases. Thus, in this chapter, examples are presented in which inland vessels are being used to carry waste, mainly from city centers towards a location elsewhere.

A total of four use cases were identified for the waste logistics sector. A clear regional focus on France was able to be identified, with three out of four cases being located in France, one located in Paris as well as one in Lille and Lyon each. The other identified use cases is located in Utrecht, Netherlands.

All four cases are operational cases.

Following, the four identified use cases in waste logistics are presented in detailed profiles.

In addition, waste logistics plays a minor role in several more use cases identified. They are shown under the chapter covering their major commodity, e.g. building logistics.





# 5.1. Centre Multimodal de Distribution Urbaine (CMDU)

The location:





Lille, France (Source: LIHH)

Port de Lille (Source: sustainable-everyday-project)

The city of Lille has been using a barge system for the transport of domestic waste since 1999 when the city had to close its incinerators for domestic waste, which had previously processed up to 1,300 tons of waste a day. The port of Lille organized a barge system with open top containers to send part of its domestic refuse to a landfill plant in the area. Every day, between 30 and 40 containers were sent by barge. Since September 2007, barges, transporting a volume of approximately 220,000 tons per year, link Lille's 2 most important valorization plants.

	Stakeholders	
	Companies using the	./.
	transport service	
	Type of clients in the city	./.
	Receivers of the return flow	./.
	Transport project organizers	Port of Lille
Other stakeholders		Lille urban community
	Commodities	
	Flows into the city	./.
	Return flows	Household waste and renewable waste
	Vessel characteristics	
	Load units	Open top containers
	Transshipment equipment	./.
	Engine characteristics	./.
	Crew members	./.
	Devile ed/dimensione	

Payload/dimensions	./.		
Range of sailing	./.		
Supply chain characteristics			
Logistic chain	./.		
Last mile operation	./.		
Location of DC	./.		
Source	<u>4, 5, 67</u>		





# 5.2 . The location:



Utrecht, Netherlands (Source: LIHH)

The project:



Wasteboat (Source: civitas.eu)

The current disposal boat deals only with waste from bars and restaurants along the canals in Utrecht. On the street, however, garbage truck collection company and household waste damage historic basements under the roadway. To avoid further long-term damage, the municipality is now looking into the possibility of collecting all waste on the canals - both at quay and street level by boat.

Stakeholders	
Companies using the	4 different breweries and one wholesaler from the catering
transport service	industry
Type of clients in the city	Bars and Restaurants
Receivers of the return flow	./.
Transport project organizers	City of Utrecht
Other stakeholders	./.
Commodities	
Flows into the city	./.
Return flows	Organic waste (considered as residual waste)
Vessel characteristics	
Load units	Waste is emptied in containers. Max. 8 containers on board (each 3m <sup>3</sup> ). Also, possible: 26 roll containers or 24 cool/freezer containers.
Transshipment equipment	Hydraulic crane
Engine characteristics	Electrical engine
Crew members	./.
Payload/dimensions	1 container = 3m <sup>3</sup> . The vessel has a length of 16.80 meters, a width of 4.20 meters. The average height is 1.00 meters and a cruise line height of 1.63 meters. The Ecoboot is equipped with four battery packs of 480 volts each, which power the 55-kW electric motor and all equipment present on the vessel. Among other things, the Ecoboot is equipped with a telescopic spud pole installed at the front of the vessel, which allows the vessel to lay still anywhere.
Range of sailing	./.
Supply chain characteristic	S
Logistic chain	From city center to incinerator
Last mile operation	./.
Location of DC	./.
Source	<u>13, 25, 39</u>

AVATAR: <u>A</u>utonomous <u>v</u>essels, cost-effective tr<u>a</u>nsshipmen<u>t</u>, w<u>a</u>ste <u>r</u>eturn https://northsearegion.eu/avatar



≣



## 5.3. River'Tri & FLAGSHIPS Lyon

The location:







Wasteboat (Source: flagships.eu)

River'tri docks on the Saône in the French city of Lyon once a week. It's Europe's first waterborne waste collection facility and sorting unit of its kind. The boat can collect up to 300 tonnes of waste a year and is used by 5000 people. Lyon is France's 3rd largest populated city and it has only two permanent waste collection centres. That's why River'tri was created, to meet waste disposal needs there. The barge takes just 30 minutes to set up and every Saturday unwanted bulky items can be dropped off on Quai Fulchiron where it docks.

Combined with a push-boat design realised through the Flagships EU project it will be possible to move it with a 300kg capacity tank of compressed hydrogen. This pusher-tug will operate in the city centre of Lyon to deal with a special garbage barges on the city's riverside.

Stakeholders	
Companies using the transport service	./.
Type of clients in the city	<i>J</i> .
Receivers of the return flow	<i>J</i> .
Transport project organizers	Compagnie Fluvial de Transport (CFT)
Other stakeholders	VTT Technical Research Centre of Finland Ltd., NCE Maritime CleanTech, Norled AS, ABB Marine Systems, LMG Marin, Westcon Power & Automation, Ballard Power Systems Europe, PersEE
Commodities	
Flows into the city	<i>J</i> .
Return flows	Waste
Vessel characteristics	
Load units	Waste collection unit
Transshipment equipment	Ј.
Engine characteristics	hydrogen engine (200 kW fuel cells, mobile fuel tank with a 300kg compressed hydrogen capacity)
Crew members	./.
Payload/dimensions	<i>J</i> .
Range of sailing	<i>J</i> .
Supply chain characteristic	s
Logistic chain	J.
Last mile operation	./.
Location of DC	Л.
Source	<u>71, 73, 74</u>

AVATAR: <u>A</u>utonomous <u>v</u>essels, cost-effective tr<u>a</u>nsshipmen<u>t</u>, w<u>a</u>ste <u>r</u>eturn https://northsearegion.eu/avatar



Ħ



## 5.4. Syctom

#### The location:





Paris, France (Source: LIHH)

The project:



New plant site (Source: <u>www.ams-institute.org</u>)

In Paris, Syctom (Household waste treatment company) and the paper company UPM Kymmene operate a truly unique system which consists in shipping collected old newspapers and magazines for recycling to Grand-Couronne (Rouen) with a motorbarge equipped with an onboard crane, and sending back the newly manufactured paper rolls (2.5 m wide) by ship to Paris where they are be used to print daily newspapers and magazines. The operation started in 2005 with 17,000 tons of paper and reached 113,000 tons per year in 2008

#### Stakeholders

Stakenbluers	
Companies using the	
transport service	
Type of clients in the city	./.
Receivers of the return flow	./.
Transport project organizers	SITA, Syctom
Other stakeholders	UPM Kymmene (paper company), Paris Port Authority, Rouen Port Authority, Navigable Waterways of France, French Environment and Energy Management Agency
Commodities	
Flows into the city	Newly manufactured paper rolls (2.5 m wide)
Return flows	Old newspapers and magazines
Vessel characteristics	
Load units	./.
Transshipment equipment	Onboard crane
Engine characteristics	./.
Crew members	./.
Payload/dimensions	./.
Range of sailing	./.
Supply chain characteristic	S
Logistic chain	Old newspapers and magazines are collected in Paris, shipped to Grand-Couronne where paper rolls are produced. Paper rolls are shipped to Paris.
Last mile operation	
Location of DC	./.
Source	<u>4, 5</u>





## 6. Mixed use cases, others

Finally, in this chapter, further use cases have been included for which the type of goods are either not yet determined or where a variety of goods/commodities are considered for city freight distribution, so that no meaningful classification into one of the previously discussed categories could be made.

A total of six mixed, or miscellaneous cases have been identified, being located in the regions of Rhine-Ruhr (Germany), Leiden and Delft as well as Amsterdam (Netherlands), Paris (France) as well as Ghent (Belgium). Two of them are operational, two of them represent concepts and two cases are a pilot project.

Following, the six identified mixed/ miscellaneous use cases are presented in detailed profiles.





The location:

Source





The project:



Leiden and Delft, Netherlands (Source: LIHH)

Vessel and pontoon (Source: citybarge.eu)

Cities are struggling with densification and thus a lot of traffic and logistics in the inner city. This worsens the livability, air quality and many CO2 emissions in cities. CityBarge helps improve the quality of life in cities by providing sustainable, affordable and simple water logistics solutions for the inner city. The existing urban water infrastructure (canals) is used.

Stakeholders	
Companies using the	./.
transport service	
Type of clients in the city	./.
Receivers of the return flow	J.
Transport project organizers	CityBarge, Provincie Zuid-Holland, Skoon Energy, KOTUG International and FYNLY
Other stakeholders	./.
Commodities	
Flows into the city	Building materials, waste, parcels
Return flows	Waste
Vessel characteristics	
Load units	<i>.</i>
Transshipment equipment	J.
Engine characteristics	Electric drive
Crew members	<i>.</i> /.
Payload/dimensions	Electric Push barges, modular barges and mini-pontons
Range of sailing	./.
Supply chain characteristic	s
Logistic chain	Mini hubs in the city
Loot mile energien	
Last mile operation	./.

<u>44, 48, 49, 51, 52</u>

AVATAR: <u>A</u>utonomous <u>v</u>essels, cost-effective tr<u>a</u>nsshipmen<u>t</u>, w<u>a</u>ste <u>r</u>eturn https://northsearegion.eu/avatar



≣




### The location:





The project:



Region Rhine-Ruhr, Germany (Source: LIHH)

Autonomous vessel (Source: irf.nrw)

The decentralized approach envisaged here is also intended to help tap the yet untapped potential and capacity reserves both on the Rhine and its tributaries and in the canal network and adjacent waterways for inland shipping. The approach pursued here is based on the use of existing (waterway) infrastructure and - apart from the transshipment points themselves - does not give rise to any new infrastructure investments.

#### Stakeholders

Companies using the	
transport service	success)
Type of clients in the city	./.
Receivers of the return flow	./.
Transport project organizers	DST Entwicklungszentrum für Schiffstechnik und Transportsysteme e. V.
Other stakeholders	./.
Commodities	
Flows into the city	Containers
Return flows	Containers
Vessel characteristics	
Load units	Swap body (20m <sup>3</sup> ) (lighter than maritime 20ft container) developed by Green
Transshipment equipment	Л.
Engine characteristics	Electric drive
Crew members	Л.
Payload/dimensions	Autonomous vessel
Range of sailing	./.
Supply chain characterist	cs
Logistic chain	Ports to the DC, DC to ports
Last mile operation	./.
Location of DC	Old coal piers in the Rhine-Ruhr area (concept)
Source	<u>33</u>

AVATAR: <u>A</u>utonomous <u>v</u>essels, cost-effective tr<u>a</u>nsshipmen<u>t</u>, w<u>a</u>ste <u>r</u>eturn https://northsearegion.eu/avatar



≣



## 6.3. FLAGSHIPS Paris

The location:





Paris, France (Source: LIHH)

The project:



Zulu vessel (Source: flagships.eu)

"Green and sustainable shipping is a prerequisite for reaching national and international emission reduction targets. Ships powered by renewable hydrogen will make a substantial contribution to reducing emissions from shipping and improving air quality in cities and other densely populated areas," says Flagships Project Coordinator Jyrki Mikkola from VTT Technical Research Centre of Finland.

#### Stakeholders

Otakenoluers	
Companies using the	./.
transport service	
Type of clients in the city	./.
Receivers of the return flow	./.
Transport project organizers	Compagnie Fluvial de Transport (CFT)
Other stakeholders	VTT Technical Research Centre of Finland Ltd., NCE Maritime CleanTech, Norled AS, ABB Marine Systems, LMG Marin, Westcon Power & Automation, Ballard Power Systems Europe, PersEE
Commodities	
Flows into the city	Other goods
Return flows	./.
Vessel characteristics	
Vessel characteristics Load units	pallets, in bigbags and roll containers
Load units	pallets, in bigbags and roll containers
Load units Transshipment equipment	pallets, in bigbags and roll containers onboard crane
Load units Transshipment equipment Engine characteristics	pallets, in bigbags and roll containers onboard crane
Load units Transshipment equipment Engine characteristics Crew members	pallets, in bigbags and roll containers onboard crane fossil fuel engine (hydrogen engine till the end of 2021) 1
Load units Transshipment equipment Engine characteristics Crew members Payload/dimensions	pallets, in bigbags and roll containers onboard crane fossil fuel engine (hydrogen engine till the end of 2021) 1 ./.
Load units Transshipment equipment Engine characteristics Crew members Payload/dimensions Range of sailing	pallets, in bigbags and roll containers onboard crane fossil fuel engine (hydrogen engine till the end of 2021) 1 ./.
Load units Transshipment equipment Engine characteristics Crew members Payload/dimensions Range of sailing Supply chain characteristic	pallets, in bigbags and roll containers onboard crane fossil fuel engine (hydrogen engine till the end of 2021) 1 ./. ./.
Load units Transshipment equipment Engine characteristics Crew members Payload/dimensions Range of sailing <b>Supply chain characteristic</b> Logistic chain	pallets, in bigbags and roll containers onboard crane fossil fuel engine (hydrogen engine till the end of 2021) 1 ./. ./. s







## 6.4. Urban Logistics Cluster for Ile-de-France 2021 River delivery test campaign

The location:



The project:



Paris, France (Source: LIHH)

vessel (Source: cluster-logistique-urbaine-idf.fr)

The Urban Logistics Cluster for L'Ile-de-France offers, in partnership with Haropa Ports de Paris and VNF, a river testing campaign from Gennevilliers or Bonneuil-sur-Marne to urban ports in the center of the east and west of Paris. Offered from January to December 2021 over a period of one to six weeks per charger, these tests are customized according to the schedule and the route requested for interested users. For the test, 95% of the additional costs of experimentation, compared to road deliveries are being covered by local funding. A technical report and CSR gains from the modal deferral is delivered at the end of the test.

#### Stakeholders

Stakenbluers	
Companies using the transport service	White label approach / multi-user concept, open for any interested user
Type of clients in the city	./.
Receivers of the return flow	Valdelia
Transport project organizers	Urban Logistics Cluster for L'Ile-de-France
Other stakeholders	Haropa Ports de Paris, VNF
Commodities	
Flows into the city	food, parcels and other goods
Return flows	waste (Furniture, lighting, selective deconstruction, etc.)
Vessel characteristics	
Load units	9 dry mobile crates (20 m <sup>3</sup> ); unit loading capacity of 9 pallets (80 x 120 cm) or 200 e-commerce bins (60 x 40 x 30 cm); 2 refrigerator crates (6 pallets)
Transshipment equipment	onboard crane
Engine characteristics	fossil fuel engine
Crew members	./.
Payload/dimensions	./.
Range of sailing	./.
Supply chain characteristic	s
Logistic chain	./.
Last mile operation	transportation of the commodities into the inner-city-area of France
Location of DC	./.
Source	<u>77</u>









Ghent, Belgium (Source: LIHH)

The project:



SmartWaterWay (Source: <u>www.imec-int.com</u>)

The SmartWaterWay project aims to make autonomous shipping with PSBs profitable for logistics companies. It will use low-cost alternatives for communication, positioning and sensor technology to reduce automation costs to EUR 100,000 or less.

Stakeholders	
Companies using the	Л.
transport service	
Type of clients in the city	Ј.
Receivers of the return flow	
Transport project organizers	Seafar, Blue Line Logistics, Citymesh, Pozyx, Imec, Uantwerpen
Other stakeholders	J.
Commodities	
Flows into the city	<i>.</i>
Return flows	./.
Vessel characteristics	
Load units	./.
Transshipment equipment	
Engine characteristics	<i>J</i> .
Crew members	None
Payload/dimensions	Autonomous vessel
Range of sailing	Ј.
Supply chain characteristic	s
Logistic chain	<i>J</i> .
Last mile operation	<i>J</i> .
Location of DC	Л.
Source	<u>50</u>




≣



The location:





Amsterdam, Netherlands (Source: LIHH)

Roboat (Source: www.spiegel.de)

The famous Amsterdam Canals — a UNESCO heritage and known for its scenic views — are still marred by curbside trash. By bringing back the original purpose of the canals — access to the inner city for transport and collection of goods — the city's water-rich infrastructure can be used to innovatively and efficiently manage the collection of household waste by using autonomous boats.

Stakeholders	
Companies using the transport service	./.
Type of clients in the city	<i>.</i> /.
Receivers of the return flow	./.
Transport project organizers	MIT and AMS
Other stakeholders	<i>.</i> /.
Commodities	
Flows into the city	Parcels and packages
Return flows	Waste
Vessel characteristics	
Load units	Floating containers taken into the inner-city by an autonomous vessel, autonomous vessel that transports parcels and packages
Transshipment equipment	<i>.</i> /.
Engine characteristics	./.
Crew members	None (autonomous vessel)
Payload/dimensions	./.
Range of sailing	./.
Supply chain characteristic	s
Logistic chain	Ϳ.
Last mile operation	./.
Location of DC	
Source	<u>28, 29, 31, 32, 76</u>

AVATAR: <u>A</u>utonomous <u>v</u>essels, cost-effective tr<u>a</u>nsshipmen<u>t</u>, w<u>a</u>ste <u>r</u>eturn https://northsearegion.eu/avatar



Ħ



### 7. Further cases

During the research for this paper, numerous further cases were identified. Nonetheless, information on these use cases could not be identified in sufficient detail during the research for this paper or was not publicly available. Therefore, no profiles, in a manner such as carried out in chapters 2 to 6, could be created for these cases.

For the sake of completeness, these are therefore named below in form of an undetailed list.

74 Linne de metre	
7.1. Ligne de metro Theme	Duilding logistics
Trial/Real Case/Plan/Project	Building logistics Plan
Location	Toulouse, France
Source	63
	05
7.2. De Krook	
Theme	Building logistics
Trial/Real Case/Plan/Project	Trial
Location	Ghent, Belgium
Source	<u>11</u>
7.3. BMN	
Theme	Building logistics
Trial/Real Case/Plan/Project	Real Case
Location	Netherlands
Source	<u>62</u>
7.4. Le chantier de la Conflue	ence
Theme	Building logistics
Trial/Real Case/Plan/Project	Plan
Location	Lyon, France
Source	63
7.5. Maritieme Campus Antw	erpen
Theme	Building logistics
Trial/Real Case/Plan/Project	Project
Location	Antwerp, Belgium
Source	43
7.6. Croix Rousse Tunnel	
Theme	Building logistics
Trial/Real Case/Plan/Project	Project
Location	Lyon, France
Source	<u>38,</u> 63





#### 7.7 Barge fluviale de stockage déporté

7.7 Barge fluviale de stockag		
Theme	Building logistics	
Trial/Real Case/Plan/Project	Project	
Location	Paris, France	
Source	63	
7.8. Le Grand Paris Express		
Theme	Building logistics	
Trial/Real Case/Plan/Project	./.	
Location	Paris, France	
Source	63	
7.9. Le chantier de Notre Dan	ne	
Theme	Building logistics	
Trial/Real Case/Plan/Project	Project	
Location	Paris, France	
Source	63	
7.10. Le chantier du Grand Pa	alais	
Theme	Building logistics	
Trial/Real Case/Plan/Project	Plan	
Location	Paris, France	
Source	63	
7.11.Spie Batignolles		
Theme	Building logistics	
Trial/Real Case/Plan/Project	Test	
Location	Toulouse, France	
Source	63	
7.12. Lignes de tram		
Theme	Building logistics	
Trial/Real Case/Plan/Project	Plan	
Location	Liège, Belgium	
Source	63	
7.13. Chantier Manufacture des Tabacs		
Theme	Building logistics	
Trial/Real Case/Plan/Project	./.	
Location	Strasbourg, France	
Source	63	





#### 7.14. Green Deliriver

7.14. Green Deliriver	
Theme	Not clear yet
Trial/Real Case/Plan/Project	Project
Location	Paris, France
Source	63
7.15. Box2Home	
Theme	Not clear yet
Trial/Real Case/Plan/Project	Project
Location	Paris, France
Source	63
7.16. Logistique urbaine fluv	iale combinée
Theme	Not clear yet
Trial/Real Case/Plan/Project	Project
Location	Paris, France
Source	63
7.17. LPM	
Theme	Not clear yet
Trial/Real Case/Plan/Project	Project
Location	Paris, France
Source	63
7.18. Rouen	
Theme	Not clear yet
Trial/Real Case/Plan/Project	Plan
Location	Paris, France
Source	63
7.19. Distri Seine	
Theme	Not clear yet
Trial/Real Case/Plan/Project	Real Case
Location	Paris, France
Source	63
7.20. DHL	
Theme	Parcel logistics
Trial/Real Case/Plan/Project	Real Case
Location	Venice, Italy
Source	<u>61</u>





7.21.1 03th	
Theme	Parcel logistics
Trial/Real Case/Plan/Project	Plan
Location	Amsterdam, Netherlands
Source	<u>36</u>
7.22. IKEA	
Theme	Retail logistics
Trial/Real Case/Plan/Project	Test
Location	Paris, France
Source	63
7.23. Sainsbury's	
Theme	Retail logistics
Trial/Real Case/Plan/Project	Trial
Location	London, UK
Source	<u>4, 5</u>
7.24. Velib	
Theme	Service logistics
Trial/Real Case/Plan/Project	Real Case
Location	Paris, France
Source	<u>4, 5</u>
7.25. Déchetterie fluviale	
Theme	Waste logistics
Trial/Real Case/Plan/Project	Trial
Location	Paris, France
Source	63





## 8. Conclusion

This chapter aims at concluding the key findings of the market review conducted within this paper and also reflecting the findings towards the overall AVATAR project context.

#### Numerous use cases exist in city freight distribution via IWT.

This market review summarizes a variety of identified use cases for water-bound city freight distribution. The authors were able to identify a total of 58 use cases. For 33 of which, sufficient information was available and they have been presented in use case profiles throughout the chapters 2 to 6 of this paper. 25 further cases were identified with insufficient publicly available information, resulting in them being listed as further cases under chapter 7. In the following paragraphs, only the 33 use cases for which detailed profiles could be developed are considered.

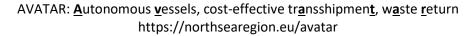
#### City freight distribution via IWT can be economically viable in operational terms.

The paper shows that under certain circumstances, economic viability of water-bound city freight distribution can already be achieved today, proven by a total of 20 identified use cases that are running on an operational level.



Classification of Cases:

Furthermore, nine use cases were identified and portrayed in this report, that are currently on a pilot or living lab level. Four use cases were identified currently representing concepts.



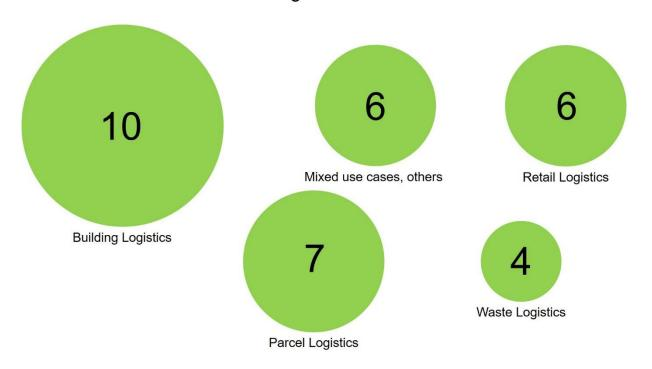




## There are characteristic transport segments that seem to be most suitable for city freight distribution via IWT.

All identified use cases covered the transport of freight/goods either in the segment of building logistics, parcel logistics, retail logistics or the transport of waste. Building logistics being the most common category (ten cases), followed by parcel logistics, including CEP services (seven cases), retail logistics (six cases) and waste return (four cases).

Mixed use cases (six cases) that were identified in this paper also usually cover several of the aforementioned transport categories.



Categories of Cases:

## France, Belgium and the Netherlands are pioneers in the use of inner-city canals and waterways for urban freight distribution.

When it comes to the geographical distribution of identified use cases France (twelve cases), Belgium (nine cases) and the Netherlands (seven cases) are leading by example when it comes to the utilization of IWT for city freight distribution, as of today.

Further cases have been identified in Germany (two cases) as well as Austria, Sweden and the United Kingdom (one case each).

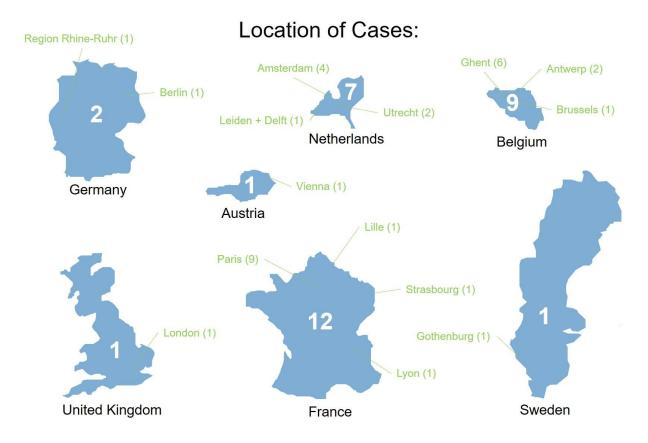
In terms of identified use cases by cities and regions, Paris (France) is the leading city with a total of nine identified cases. In terms of the maturity of use-cases, Paris also leads by example with seven out of those nine use cases being operational as of today. The two other cases are currently in pilot / living lab status.





The second most active city identified in this paper is Ghent (Belgium), representing a total of six use cases. With two of them being operational, three being in pilot status and one being in a concept phase, city freight distribution via IWT is less operationally implemented yet compared to Paris, but Ghent is quite active with their three current pilots. However, the extent to which a direct comparison of a metropolis like Paris with a city of the size of Ghent is admissible would have to be critically questioned here anyway.

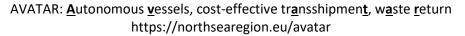
Thirdly, Amsterdam (Netherlands) also shows above-average activity in the area of waterbound city freight distribution with a total of four cases, of which three are operational and one being in the concept phase.



Altogether, this shows that water-bound city freight distribution solutions can in general be implemented and achieved in a large variety of circumstances, both in large metropolises like Paris as well as in urban areas and cities with less than 300,000 inhabitants, such as Ghent.

Based on the key findings of this paper, the AVATAR project will now look deeper into the structural success factors for those cases identified in this study but also into factors that hinder or prevent the implementation of such solutions, including infrastructural, economic as well as regulative and policy-related factors.

Furthermore, the core aim of the AVATAR project will be to analyze and elaborate strategies on how the automation of small inland vessels can foster the utilization of urban inland







waterways and canals and create a market-uptake of innovative city freight distribution solutions via IWT.

The AVATAR project is an ongoing innovation project. For future project results and findings please visit <u>https://northsearegion.eu/avatar/</u>.





## List of references

Number	Reference
1	Maes, J., Sys, C. and T. Vanelslander (2012), Vervoer te water: linken met stedelijke distributie, Paper
2	van Rijn, J., Harmsen, J., Rondaij, A. and S. Eckartz (2020), Amsterdam Vaart! 2019 Resultaten duurzame bouwlogistiek over water, <u>Report</u>
3	Chevalier A. (2016), Urban freight distribution: assessing the opportunity of using waterways in Ghent, Thesis
4	Wojewodzka-Krol, K. and R. Rolbiecki (2019), The role of inland waterway transport in city logistics, Paper
5	Janjevic M. and A. B. Ndiaye (2014), Inland waterways transport for city logistics: A review of experiences and the role of local public authorities, Paper
6	de Bes, J., Eckartz, S., van Kempen, E., van Merriënboer, S., van Amste, W.P., van Rijn, J. and R. Vrijhoef (2018), Duurzame bouwlogistiek voor binnenstedelijke woning- en utiliteitsbouw, <u>Report</u>
7	Van Dooren, P. (2019), Ikea belevert onlineklanten in Parijs vanuit drijvend magazijn Fludis, <u>Newspaper/magazine</u>
8	Mortelmans, K. (2020), Belgische aannemers niet enthousiast over materiaaltransport per schip, <u>Newspaper/magazine</u>
9	Borgmann, K. and J. van Rijn (2020), Amsterdam Vaart!, Presentation
10	Goossenaerts, M. (2020), Multimodale oplossingen, Presentation
11	Verhamme, C. (2020), Benutten watergebonden kansen, Presentation
12	Verberght, E. (2020), Innovation in Inland Navigation: Failure and success, <u>Thesis</u>
13	van Erne E. (2018), De Elektrische Zero-Emission Ecoboot in Utrecht Moet Organisch Afval Gescheiden Ophalen, <u>Website</u>
14	Mokum Mariteam (2021), Mokum Mariteam, Website
15	DHL (2017), Schwimmend auf der letzten Meile, Website
16	HLN (2018), Groenten geleverd met vlot op zonne-energie, Website
17	HLN (2020), Groenten recht van de boer naar het centrum met de bioboot: "Als we willen kunnen we 1,5 ton vervoeren", Website
18	HLN (2018), Zo geraakt uw pakje ook vlot door Gent, Website
19	De Vlaamse Waterweg (2018), KLIMAATGEZOND WERFTRANSPORT OVER WATER VOOR WERKEN CAMPUS HENLEYKAAI GENT, <u>Website</u>
20	Binnenschiffahrt (2020), DHL liefert in London künftig per Boot, Website
21	Deutsche Post DHL Group (2020), DHL Express setzt in London auf City- Logistik via Boot, Website
22	Deutsche Verkehrs-Zeitung (2012), City Logistik auf der Seine, Website
23	BestFact (2016), Zero-Emission Beer Boat in Utrecht, <u>Website</u>
24	Civitas (2013), City distribution by boat, <u>Website</u>
25	BestFact (2015), Barge transport in inner city of Amsterdam, the case of Mokum Mariteam, Website
26	Port of Amsterdam (2020), Local construction logistics by water, Website
27	City Logistics (2020), Amsterdam (NL): local construction logistics by water, Website
28	City Logistics (2020), Waste Streams: a concept for autonomous waste collection on the Amsterdam canals, <u>Website</u>





29 AMS (2020), Waste Streams: a concept for autonomous waste collection on the Amsterdam canals, Website 30 Mobilität der Zukunft (2020), RAKO Donaukanal – Radkombitransport Donaukanal – Moderne City Logistik per Wasser und Rad, Website 31 BestFact (2016), CMDU (Centre Multimodal de Distribution Urbaine -Multimodal City Distribution Centre), Website 32 Roboat (2021), Transforming Amsterdam's canals with a fleet of autonomous boats, Website 33 Deutsche Verkehrs-Zeitung die (2020), Mit dem Schiff in Stadt, Newspaper/magazine 34 Logistiker Blog (2019), Wasserstraßen für die City-Logistik, Website Electrive.net (2019), Berlin: Autonome E-Wasserfahrzeuge für die Citylogistik, 35 Website Logistiek.nl (2017), Amsterdam wil weer meer vrachtvervoerover de gracht, 36 Website 37 L. Dablanc (2017), Urban freight policy: recent developments in Paris, **Presentation** 38 Diziain, D., Taniguchi, E. and L. Dablanc (2014), Urban logistics by rail and waterways in France and Japan, Paper 39 Nieuwsblad Transport (2012), Utrecht neemt elektrische Ecoboot in gebruik, Newspaper/magazine TNO (2018), AMSTERDAM VAART! Bevindingen 2018, Report 40 Logistiek.nl (2020), TNO: 'Vrachtvervoer verplaatsen naarAmsterdamse 41 grachten bittere noodzaak', Newspaper/magazine TNO (2021), Slimme bouwlogistieke concepten in de praktijk, Website 42 43 Flows (2020), Primeur: geautomatiseerd binnenschip vervoert grond Maritieme Campus, Newspaper/magazine Flows (2020), Telex over Lineas, CEVA Logistics, Maersk, CityBarge en nog 44 meer, Newspaper/magazine 45 Logistiek.nl (2019), Mega-stadsdistributiehub Amsterdam zet in op bundelen en emissieloos transport, Newspaper/magazine Amsterdam Logistics (2020), AMSTERDAM VAARTI: MINDER UITSTOOT EN 46 CONGESTIE IN DE STAD, Website 47 Flows (2020), Gentse bouwhandel test elektrisch schip voor stadsdistributie, Newspaper/magazine Schuttevaer (2020), 'Elektrische stadsdistributie over water neemt vlucht', 48 Newspaper/magazine Schuttevaer (2020), Studio Schuttevaer: Elektrische stadsdistributie over water 49 neemt vlucht, YouTube IMEC (2020), Enabling autonomous barges in urban waterways through low-50 cost sensor systems, Website 51 Citybarge (2020), Citybarge hernieuwt de vergeten grachten, Website 52 Citybarge (2020), CityBarge spreker op internationaal congres, Website 53 AIVP (2018), Use the waterway as a logistics tool for the urban distribution of goods - AIVP Recommendation, Website W.P. Van Amstel (2019), What opportunities do urban waterways offer for city 54 logistics?, Presentation 55 O.M. Jandl (2016), Implementing Inland Waterway Transportation in Urban Logistics, Thesis 56 Eurosender (2020), How Can We Use City Rivers and Canals for Logistics Purposes?, Blog AVATAR: <u>A</u>utonomous <u>v</u>essels, cost-effective tr<u>a</u>nsshipmen<u>t</u>, w<u>a</u>ste <u>r</u>eturn

https://northsearegion.eu/avatar





57 SSPA (2017), Demonstrating the use of urban and inland waterways - for densely populated cities and more sustainable transport, Website 58 DHL (2017), CANALS THROUGH THE CITY, Website 59 CCP21 (2013), Sustainable city distribution. Project of the port of Lille, Website 60 Logistiek.nl (2020), Amsterdam krijgt eerste circulaire bouwhub, Newspaper/magazine 61 Alamy (1997), DHL Express Courier Postal Delivery Boat, Website 62 BMN (2020), Leveren over water, Website 63 NPI (2021), Logistique urbaine fluviale - Au bord du grand bond avant, Newspaper/magazine, January 2021, no. 1624 64 Flows (2021), BMB bouwmaterialen focust op stadsdistributie met nieuw Antwerps pand \_ Flows, Newspaper/magazine 65 Cerema (2020), La Logistique urbaine fluviale, connaître pour agir. Newspaper/magazine Mag. Reinhard Jellinek, DI Willy Raimund, Mag. Judith Schübl, DI Christine 66 Zopf-Renner (Österreichische Energieagentur); DI Karl Reiter, Dr. Susanne Wrighton (FGM-AMOR); DI Richard Anzböck (Zivilingenieur für Schiffstechnik); Florian Weber, Heavy Pedals Lastenradtransport und -verkauf OG (), Radkombitransport (RAKO) Donaukana, Paper Didier Lieven (2016), CMDU (Centre Multimodal de Distribution Urbaine -67 Multimodal City Distribution Centre), Website The Agility Effect (2021), Drei europäische Städte erfinden urane Logistik neu, 68 indem sie den Flussgüterverkehr fördern, Website 69 Constructioncayola (2020), Cemex validiert eine Lösung für den städtischen Binnenschiffsverkehr, Website 70 Call with ZRK (2021), Call with Zentralkommission für die Rheinschifffahrt (ZKR), Website 71 FLAGSHIPS (2019), World's first hydrogen cargo vessel set for Paris debut, <u>Website</u> 72 FLAGSHIPS (2019), Using river power in river boats proves the value clean waterborne operations, Website 73 Green Car Congress (2021), First cargo vessel operating on hydrogen to debut in Paris; commercial river operations this year, Website 74 Euronews (2021), River'tri: the waterborne waste collection unit helping Lyon recycle waste, Website initiatives rivers (2019), River'tri: a waterborne waste collection service in the 75 city, Website Spiegel (2021), So sollen autonome Schiffe die Paketflut eindämmen, Website 76 77 Urban Logistics Cluster for L'Ile-de-France (2021), Experiments, Website





AVATAR is a project co-funded by the Interreg North Sea Region programme 2014-2020

Project partners AVATAR:



