

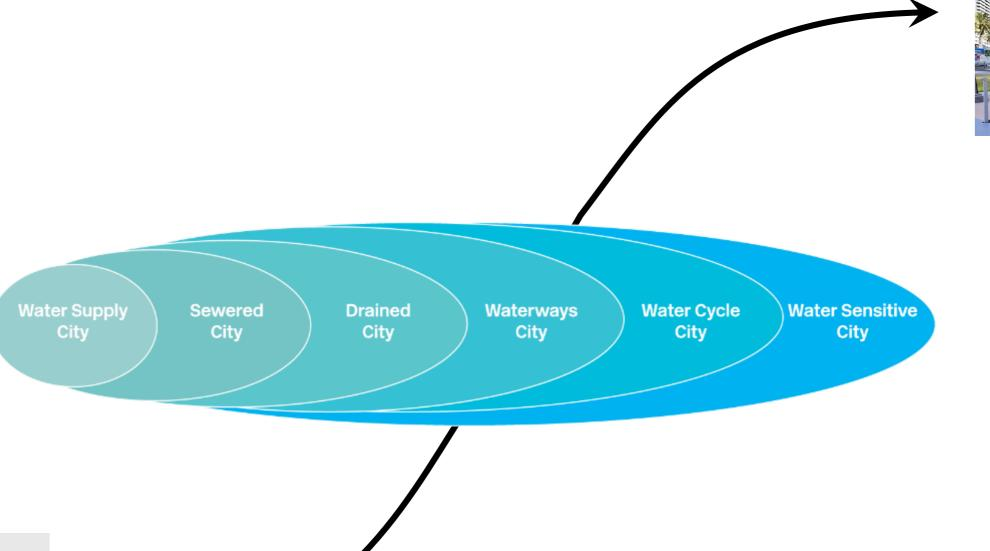
Transitioning to water sensitive cities



Water Sensitive City



Green infrastructure, naturebased solutions, fit-forpurpose water, integrated water (cycle) management, low impact development, sustainable urban drainage systems, ...



Current System



Key enablers of further change:

- . All water sources at multiple scales
- 2. Better use of nature based solutions (ecosystem services)
- 3. An engaged and informed community



CRCWSC Research 2012 – 2021 and beyond

Tranche 1

Disciplinebased projects

New knowledge



Tranche 2

Integrated and collaborative projects

Proof of concept

- \$120M 9 year research to practice initiative
- >80 public private and research partners
- >300 researchers across 20 disciplines
- 1700 IP assets including 48 case studies, 95 guidelines and industry resources
- 50+ cities benchmarked using the WSC Index
- A suite of national and international awards

Water Sensitive Cities Institute

Mainstreaming

An integrated suite of tools, knowledge, and processes to support mainstreaming of water sensitive cities from vision to implementation

Locally focused, globally connected research and impact



Mainstreaming water sensitive cities





An international research and action agenda






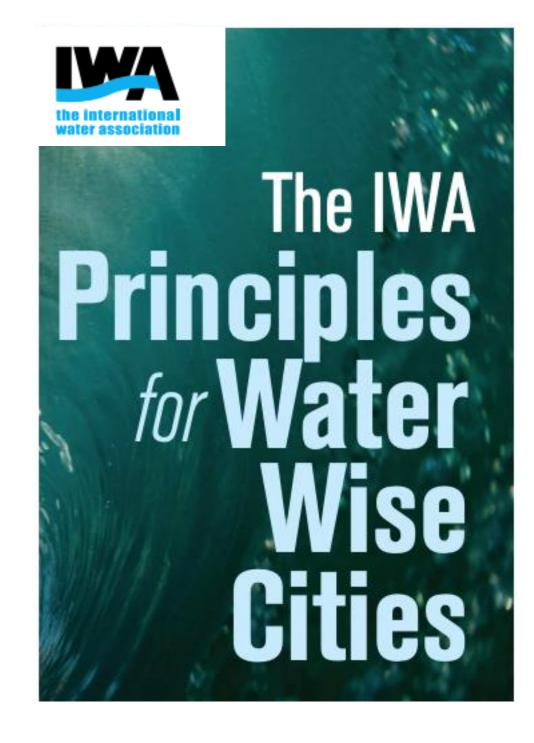















Mainstreaming water sensitive cities

Many tools and frameworks exist globally that aim to advance water sensitive practice:





CITY RESILIENCE INDEX

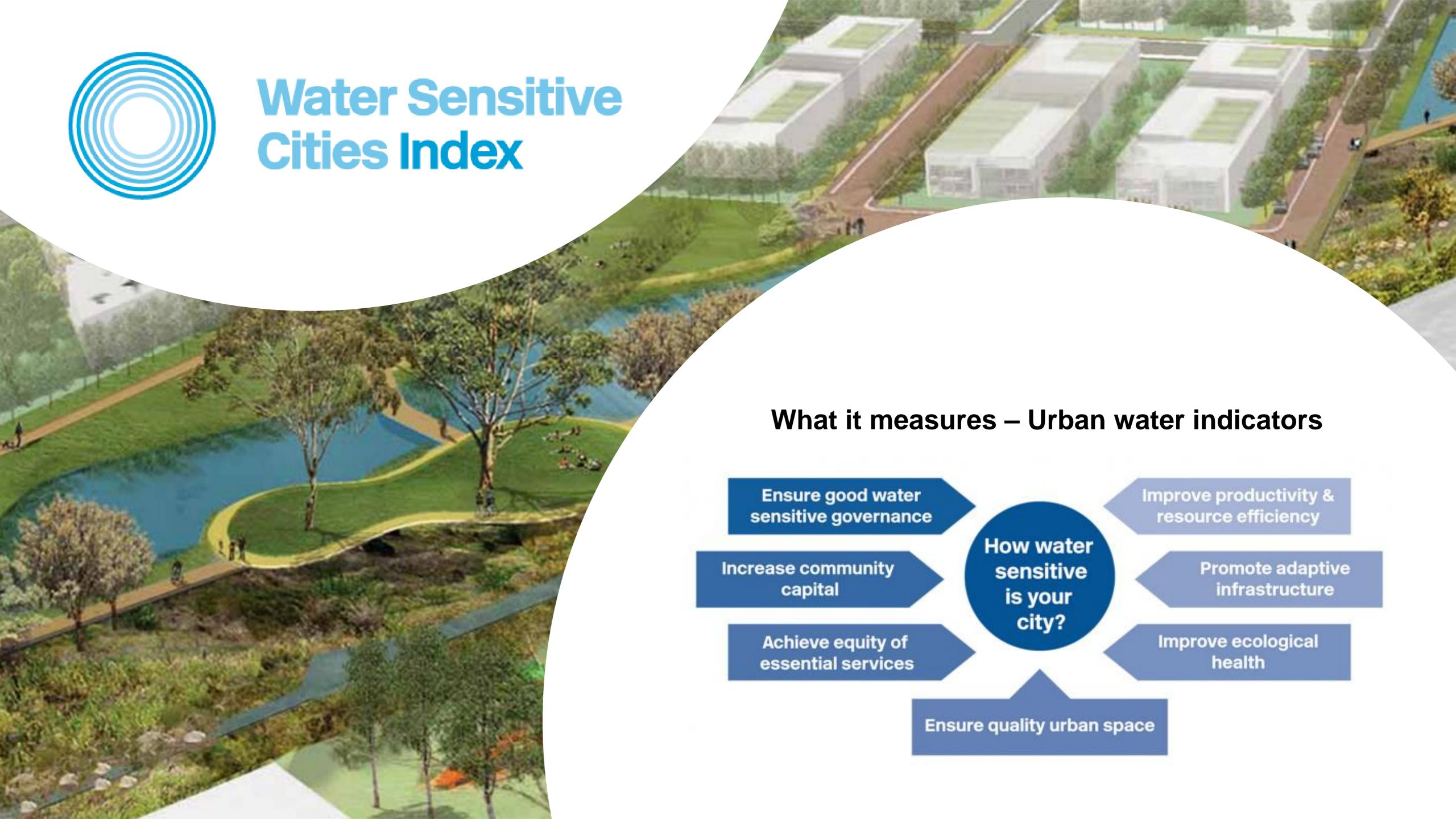
The Canadian Water Sustainability Index (CWSI)











What is the purpose of the Index?

- To benchmark current water sensitive performance of a place
- To help city stakeholders articulate a shared set of water sensitive aspirations

What does the Index do?

Provides
diagnostic insight to
support action for
water sensitive city
transitions

Fosters industry collaboration

Helps set targets and track progress



WSC Index development process

Development and testing

(Oct 2014 – Sep 2016) Literature review

Framework development

Prototype testing

Framework refinement

Pilot testing

beta version released

Validation and refinement

(Oct 2016 – Dec 2017)

Action research projects

International pilot testing

Industry validation

Roll out and further development (Jan 2018 +)

Public release

International delivery

Further refinement and development



The WSC Index: 7 Goals, 34 indicators

1. Ensure good water sensitive governance	
1.1 Knowledge, skills and organisational capacity	
1.2 Water is key element in city planning and design	
1.3 Cross-sector institutional arrangements and processes	
1.4 Public engagement, participation and transparency	
1.5 Leadership, long-term vision and commitment	
1.6 Water resourcing and funding to deliver broad societal value	
1.7 Equitable	

representation of perspectives

2. Increase community capital	
2.1 Water literacy	
2.2 Connection with water	
2.3 Shared ownership, management and responsibility of water assets	
2.4 Community preparedness and response to extreme events	
2.5 Indigenous involvement in water	

planning

3. Achieve equity of essential services 3.1 Equitable access to safe and secure water supply 3.2 Equitable access to safe and reliable sanitation 3.3 Equitable access to flood protection 3.4 Equitable and

affordable access

to amenity values

of water-related

assets

4. Improve productivity and resource efficiency 4.1 Benefits across other sectors because of waterrelated services 4.2 Low GHG emissions in water sector 4.3 Low end-user potable water demand 4.4 Water-related commercial and economic opportunities

4.5 Maximised

resource recovery

5. Improve ecological health 5.1 Healthy and biodiverse habitat 5.2 Surface water quality and flows 5.3 Groundwater quality and replenishment 5.4 Protect existing areas of high ecological

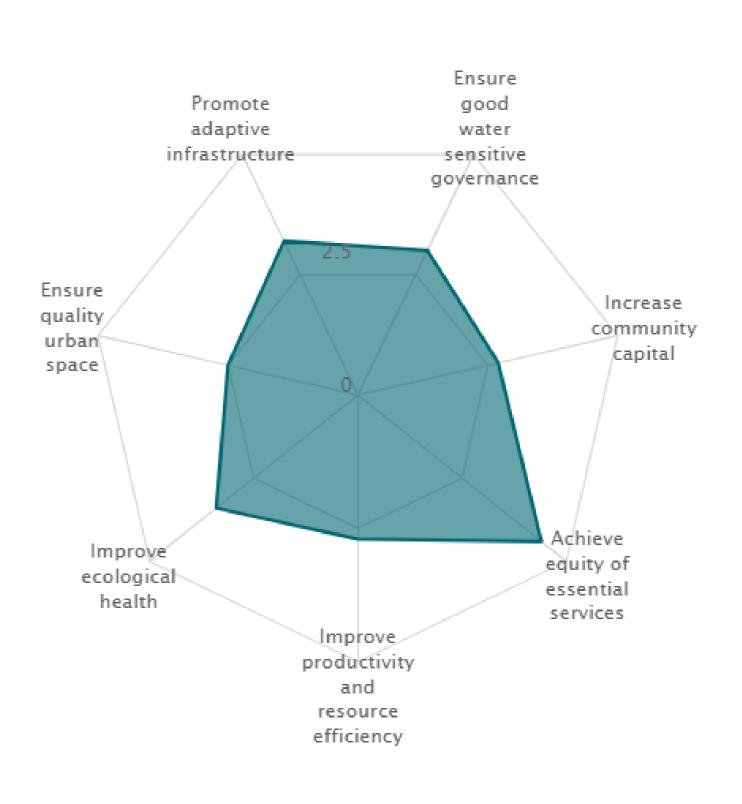
value

6. Ensure quality urban space 6.1 Activating connected urban green and blue space 6.2 Urban elements functioning as part of the urban water system 6.3 Vegetation coverage

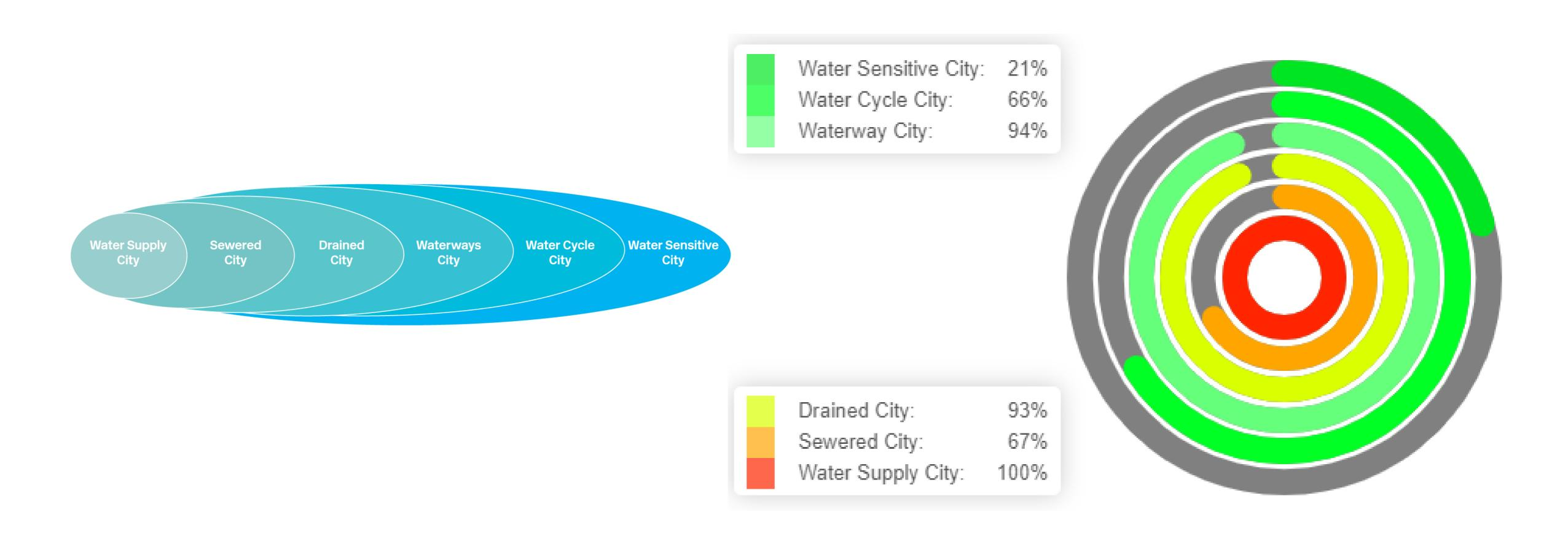
7. Promote Adaptive infrastructure 7.1 Diverse fit-forpurpose water supply system 7.2 Multi-functional water system infrastructure 7.3 Integration and intelligent control 7.4 Robust infrastructure 7.5 Infrastructure and ownership at multiple scales

7.6 Adequate

maintenance



Diagnostic lens: urban water city-states





Diagnostic lens: Sustainable Development Goals





-0

13 ACTION



14 LIFE BELOW WAJER











5 LIFE LIVE





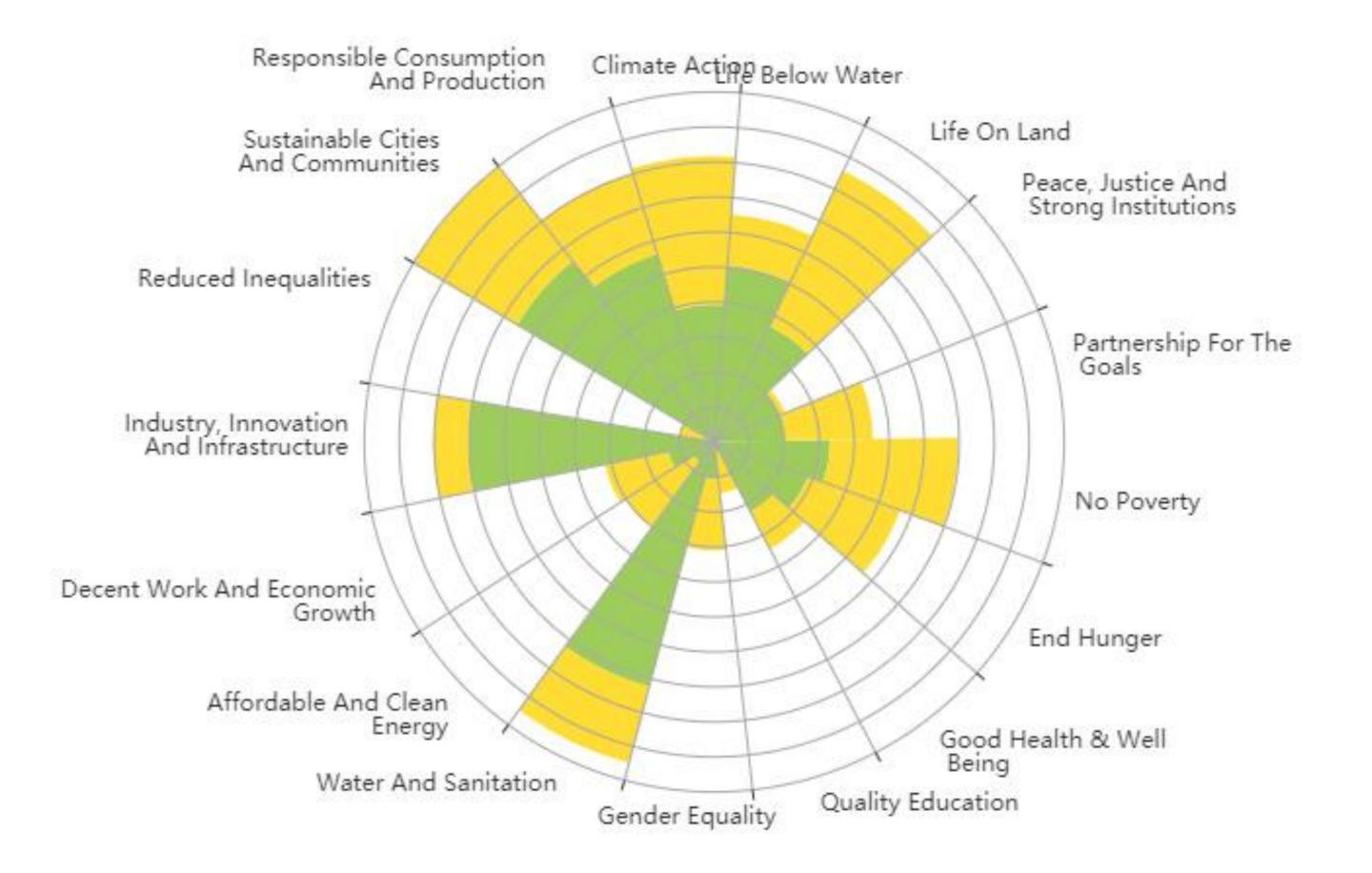
16 PEAGE, JUSTICE AND STRONG



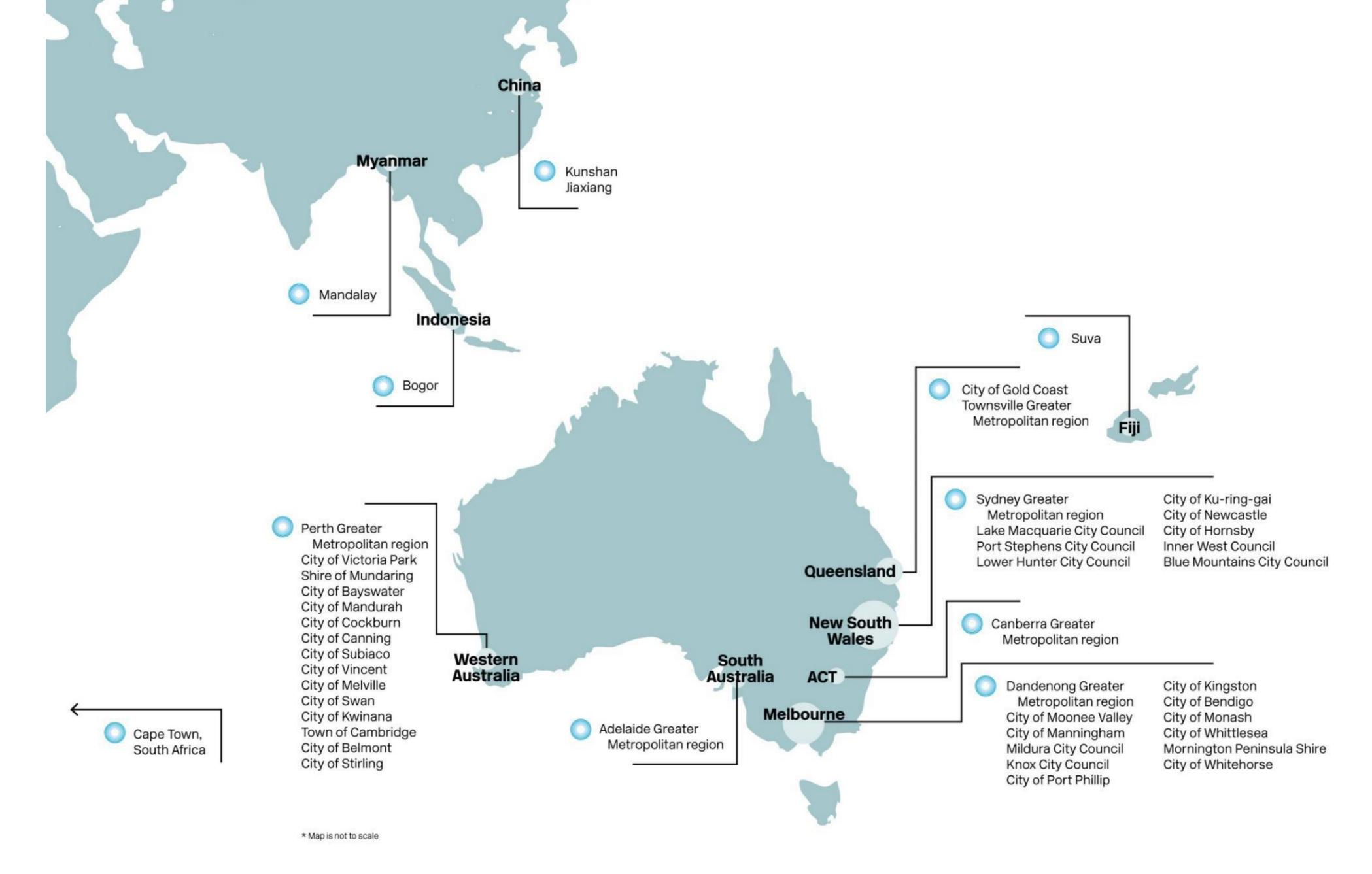








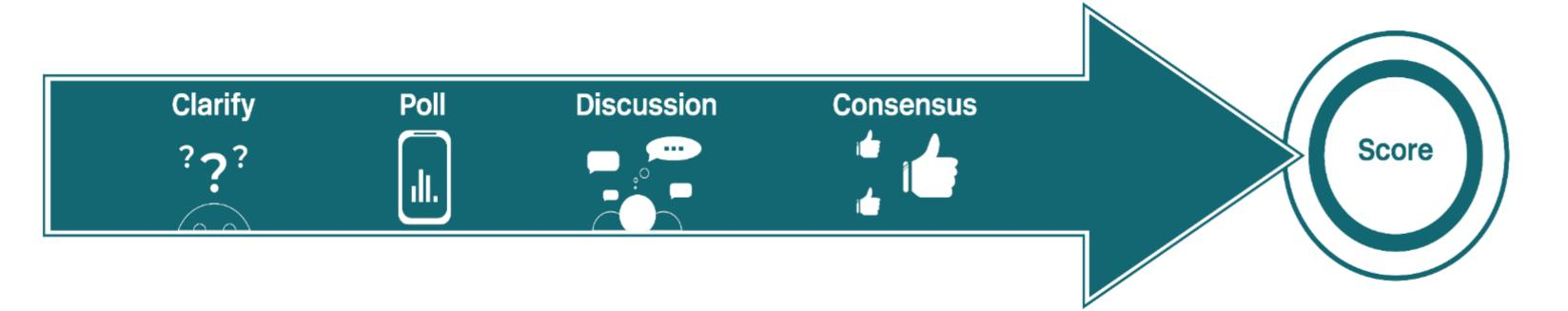






Benchmarking Methodologies

- 1. Collaborative workshop process to reach consensus and shared understanding
- 2. Rapid assessment by small working group
- 3. Regional benchmarking assessments
- 4. High level orienting and guiding framework









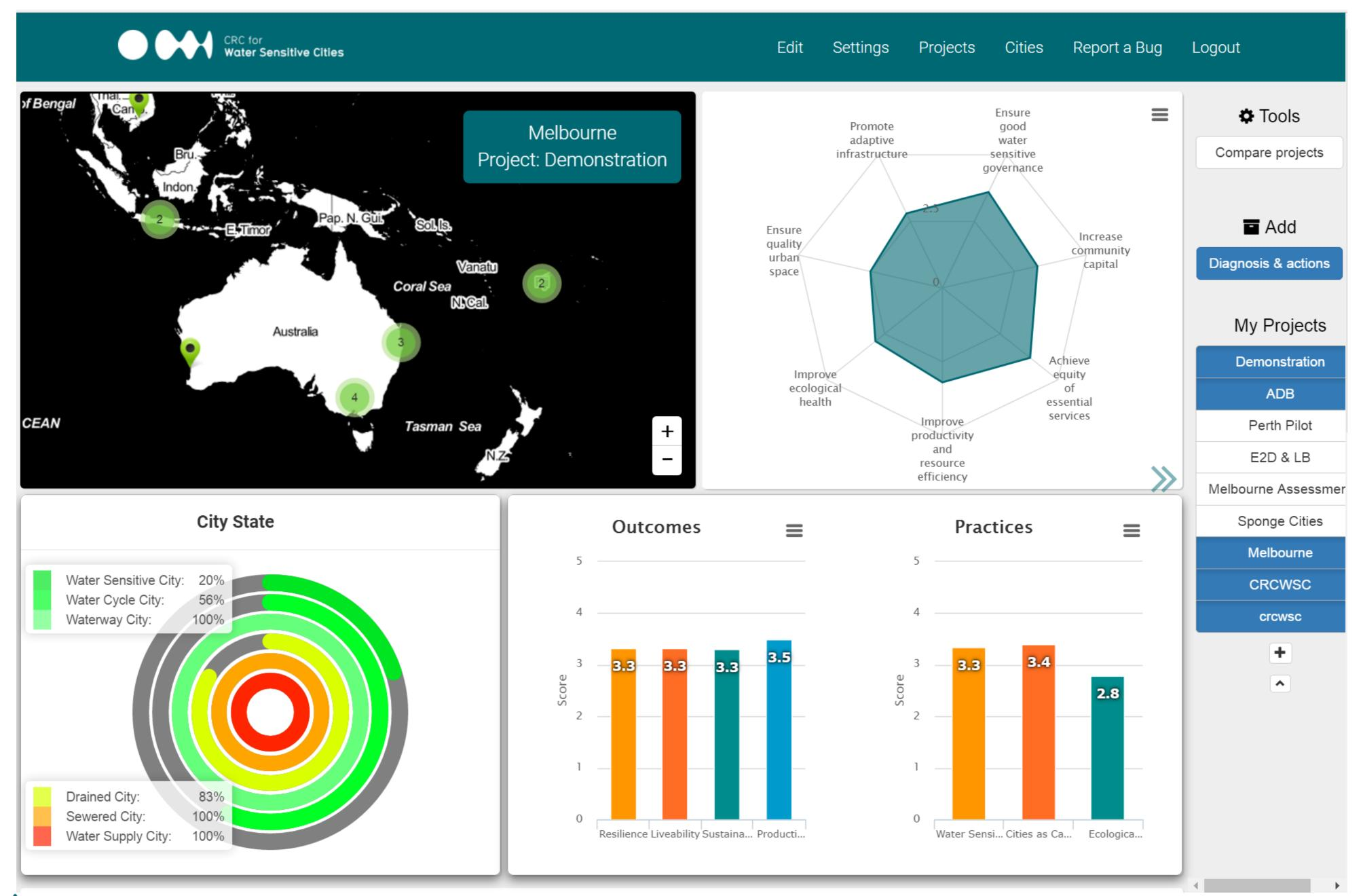
Accreditation process

1. Attend training session


2. Deliver first workshop


3. Ongoing evaluation and contribution





1. Gold Coast, Australia





BENCHMARKING THE GOLD COAST IN ITS TRANSITION TO A WATER SENSITIVE CITY

Our journey toward becoming a water sensitive city will be measured every five years using the CRCWSC Index. The index consists of seven goals and assesses 34 indicators that represent the major attributes of a water sensitive city. The use of the index will provide the City of Gold Coast with the ability to track the Gold Coast's water sensitive city transition over time as our water services and systems transition through the different stages. As this index is used both nationally and internationally, it also provides us with the ability to compare ourselves with other cities and identify opportunities for further improvement and innovation.

During the development of the Water Strategy, key stakeholders from across the region representing water, planning, environment, community and other related sectors participated in an initial benchmarking of our city. The outcomes (illustrated below) provide a benchmark against which the Gold Coast can measure its progress as we transition to a water sensitive city.

Figure 4: Early benchmarking outcomes for the Gold Coast; 2017



This Water Strategy recognises the importance of water in supporting our city's lifestyle, beauty and long term prosperity. Without the natural resources we depend on, there can be no people, no thriving communities and no meaningful prosperity. We want water to continue to be at the heart of the city, sustaining and inspiring our lifestyle.

By working together, our collective efforts on a local and regional scale can achieve a beautiful water sensitive Gold Coast where we address future challenges, create opportunities, build partnerships and manage resources carefully for a sustainable future.

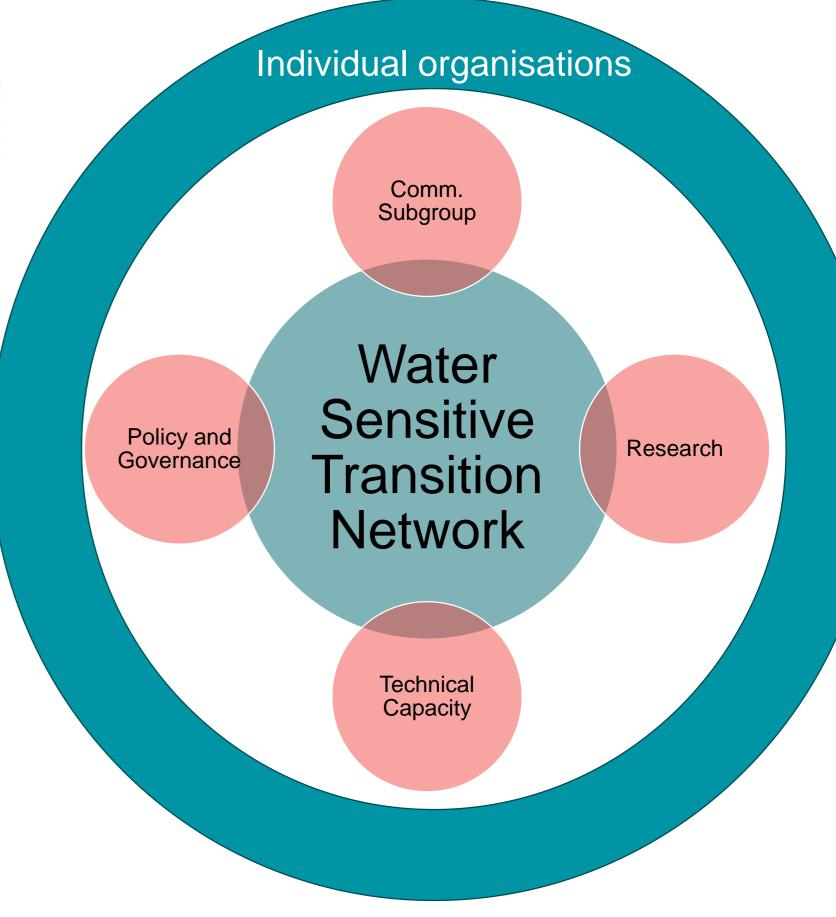
With your help, we can use the Water Strategy as a map to guide us successfully along the path toward establishing ourselves as not only a water sensitive city, but as a region capable of supporting a healthy, happy and prosperous lifestyle for generations to come.

38 City of Gold Coast Water Strategy 2019–2024



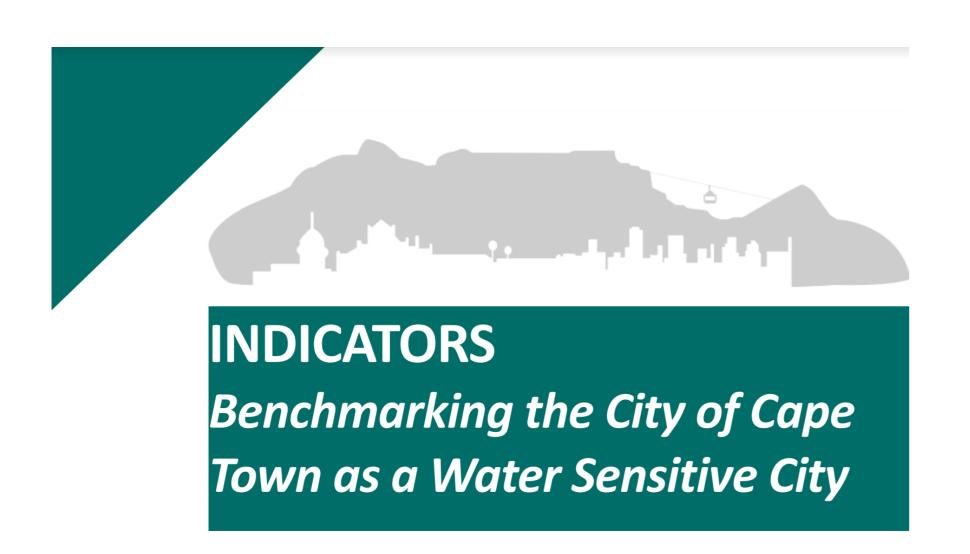
- 1. Gold Coast, Australia
- 2. Perth, Australia

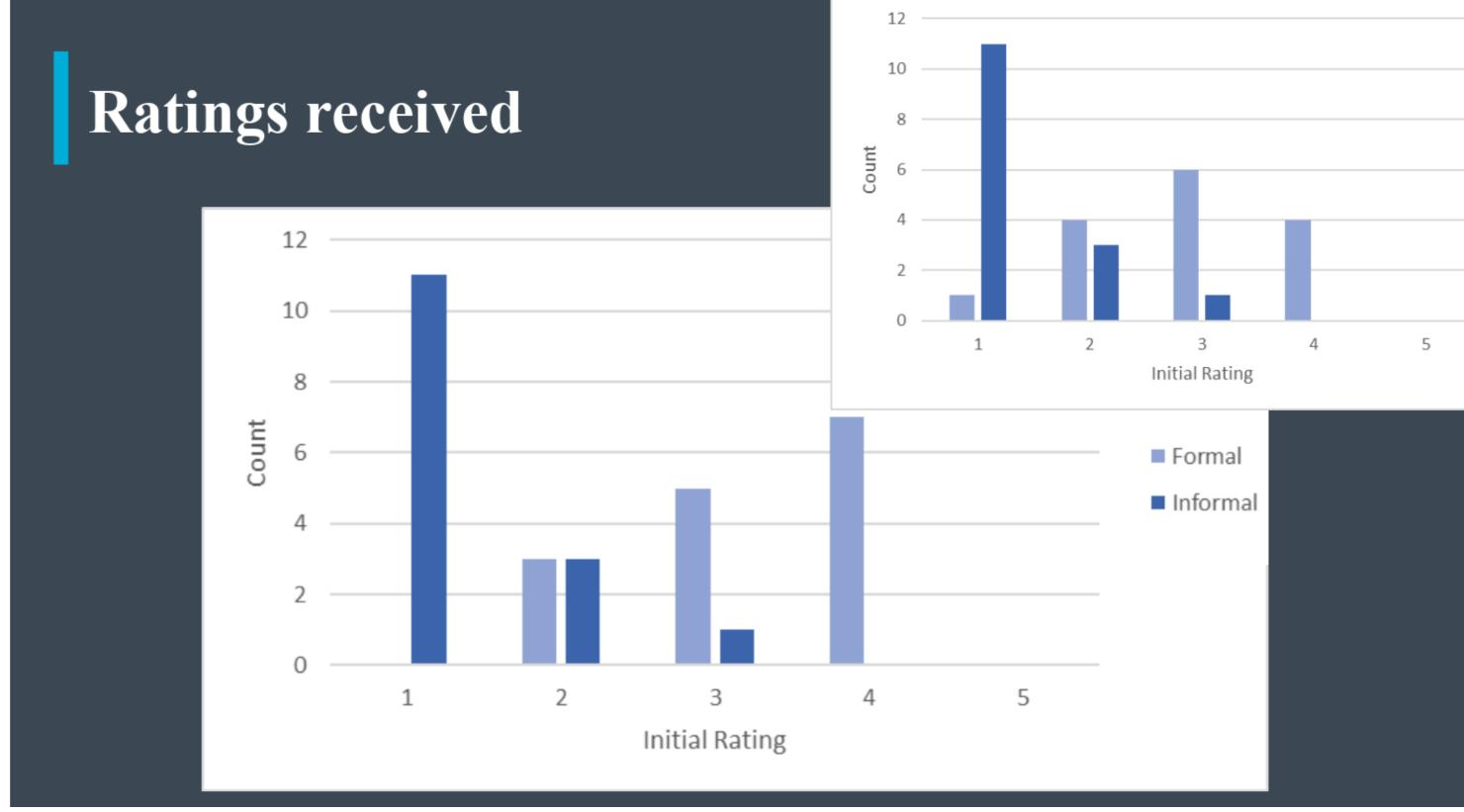






- Gold Coast, Australia
- Perth, Australia
- Cape Town, South Africa









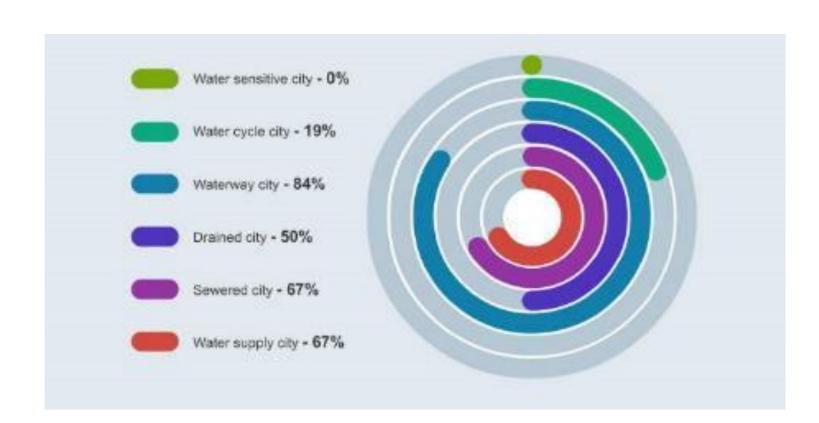









- 1. Gold Coast, Australia
- 2. Perth, Australia
- 3. Cape Town, South Africa
- 4. Bogor, Indonesia













"Now conversations are happening that weren't happening previously"

"...breaking down these silos and getting a better understanding of how we deal with water"

"There's way more **coordination** towards a common purpose, the spirit of people working together and **momentum** that's been generated has really shifted"

"One of the great things we found was the process of bringing people together"





Where to from here?

- Apply, test and contribute to global agenda
- Database of city scores to inform analysis and identification of trends
- City-to-city learning guided by a common framework
- Develop tailored engagement approach in regions including university and consulting partners
- Training modules to be delivered online in November
- Cost:
 - No cost for initial training modules
 - Benchmarking support fee per application (<10% of total fee)





Questions?



Discussion

- 1. Do you see the WSC Index being relevant or useful to your city, country or region?
- 2. How can the WSC Index add value to the work you are currently delivering?





Contact us

CRC for Water Sensitive Cities
8 Scenic Boulevard, Level 1, Building 74 Monash University
Clayton, VIC 3800, Australia



+61 3 9902 4985

For enquiries please contact Ebony Henderson.



@CRCWSC

Follow us on Twitter.



watersensitivecities.org.au

Find out more about us or download our research.





Follow us on Twitter

@CRCWSC



Follow us on YouTube

/WaterSensitiveCities

Thank you.

